Room 723 & 725, 7/F, Block B, Profit Industrial Building,

: (852)-24508238 1-15 Kwai Fung Crescent, Kwai Fong, : (852)-24508032 Fax Hong Kong.. Email : mcl@fugro.com.hk





MONTHLY EM&A REPORT

September 2016

Client Civil Engineering and Development

Department, HKSAR

Contract No. KLN/2015/07

Contract Name: Environmental Monitoring Works for

Contract KL/2014/03 - Kai Tak Development - Stage 3 Infrastructure Works for Developments at the Southern Part of the Former Runway

0405/15/ED/0596A Report No.

EP-337/2009 New Distributor Roads Serving the Planned Kai Tak

Development Area

EP-339/2009/A Decommissioning of the Remaining Parts (Ex-GFS

Building, Radar Station and Hong Kong Aviation Club)

of the former Kai Tak Airport

EP-451/2013 Trunk Road T2

Prepared by Alfred Y. S. Lam

Reviewed by Cyrus C. Y. Lai

Certified by Colin K. L. Yung

> **Environmental Team Leader** MateriaLab Consultants Limited

The copyright of this document is owned by MateriaLab Consultants Ltd. It may not be reproduced except with prior written approval from the Company



Ref.: CEDKTDS3EM00_0_0117L.16

14 October 2016

By Post and Email

Hyder-Meinhardt Joint Venture 20/F., AXA Tower, Landmark East, 100 How Ming Street, Kwun Tong, Kowloon, Hong Kong

Attention: Mr. Wong W K, Chris

Dear Mr. Wong,

Re: Contract No. KL/2014/03 - Kai Tak Development - Stage 3 Infrastructure Works for Developments at the Southern Part of the Former Runway Monthly EM&A Report for September 2016

Reference is made to the Environmental Team's submission of the Monthly EM&A Report for September 2016 (Report No. 0405/15/ED/0596A) we received by e-mail on 12 October 2016.

Please be informed that we have no adverse comment on the captioned report. We hereby verify the captioned submission according to Condition 3.3 of EP-337/2009, Condition 3.3 of EP-339/2009/A and Condition 3.4 of EP-451/2013.

Thank you for your attention. Please do not hesitate to contact us should you have any queries.

Yours sincerely, For and on behalf of Ramboll Environ Hong Kong Limited

F. C. Tsang

Independent Environmental Checker

CEDD C.C.

Attn.: Ms. Amy Chu

Fax: 2369 4980

Charge Brogge

MateriaLab Attn.: Mr. Colin K. L. Yung

Fax: 2450 8032

CRBC

Attn.: Mr. Arnold Chan

Fax: 2283 1689

Q:\Projects\CEDKTDS3EM00\02_Proj_Mgt\02_Corr\CEDKTDS3EM00_0 0117L.16.docx

Room 723 & 725, 7/F, Block B, Profit Industrial Building, 1-15 Kwai Fung Crescent, Kwai Fong, Hong Kong..

: (852)-24508238 : (852)-24508032 Tel Fax Email: mcl@fugro.com.hk



TABLE OF CONTENTS

EXE (CUTIVE SUMMARY	- 1
1.	INTRODUCTION	1
2.	AIR QUALITY	5
3.	NOISE	10
4.	LANDSCAPE AND VISUAL	14
5.	WASTE MANAGEMENT	15
6.	SITE INSPECTION	16
7.	ENVIRONMENTAL COMPLAINT AND NON-COMPLIANCE	17
8.	IMPLEMENTATION STATUS OF ENVIRONMENTAL MITIGATION MEASURES	18
9.	FUTURE KEY ISSUES	19
10	CONCLUSIONS	20

FIGURES

Figure 1 Project General Layout

Figure 2 Air and Noise Monitoring Locations

LIST OF APPENDICES

Appendix A Appendix B	Construction Programme Project Organization Chart
Appendix C	Action and Limit Levels for Air Quality and Noise
Appendix D	Calibration Certificates of Monitoring Equipment
Appendix E	Environmental Monitoring Schedules
Appendix F	Air Quality Monitoring Data
Appendix G	Noise Monitoring Data
Appendix H	Event Action Plans
Appendix I	Waste Flow Table
Appendix J	Environmental Mitigation Implementation Schedule (EMIS)
Appendix K	Weather and Meteorological Conditions during Reporting Month
Appendix L	Cumulative statistics on Environmental Complaints, Notifications of Summons and Successful Prosecutions
Appendix M	Summary of Site Audit in the Reporting Month
Appendix N	Outstanding Issues and Deficiencies

Room 723 & 725, 7/F, Block B, Profit Industrial Building,

: (852)-24508238 : (852)-24508032 1-15 Kwai Fung Crescent, Kwai Fong, Hong Kong.. Email : mcl@fugro.com.hk



EXECUTIVE SUMMARY

- i. The Civil Engineering and Development Department HKSAR has appointed MateriaLab Consultants Limited (MCL) to undertake the Environmental Team services for the Project and implement the EM&A works.
- ii. This Monthly EM&A report presents the environmental monitoring and audit works for the period between 1 September 2016 and 30 September 2016. As informed by the Contractor, major activities in the reporting month were:
 - Carrying out pre-drilling;
 - Construction of guide walls and temporary D-walls;
 - Construction of Socketed H piles;
 - Temporary utility diversion;
 - Excavation and Earth Lateral Support (ELS) construction for Supporting Underground Structure (SUS) and Subway B:
 - Demolition of Radar Tower:
 - Construction of temporary road diversion of Shing Cheong Road
 - Construction of District Cooling System Works; and
 - Implementation of Temporary Traffic Arrangement (TTA).

Breaches of the Action and Limit Levels

iii. No Action / Limit Level exceedance was recorded for 24-hr TSP and construction noise at KTD1a, KTD2a and KER1a in the reporting month.

Complaint, Notification of Summons and Successful Prosecution

iv. No environmental complaint and no notification of summons and successful prosecution were received in the reporting month.

Reporting Changes

v. There was no reporting change in the reporting month.

Future Key Issues

vi. The key issues to be considered in the coming reporting month include:

Potential environmental impacts arising from the above construction activities are mainly associated with construction dust, construction noise, water quality, waste management and landscape and visual impact.

Room 723 & 725, 7/F, Block B, Profit Industrial Building, 1-15 Kwai Fung Crescent, Kwai Fong,

: (852)-24508238 : (852)-24508032 Fax Hong Kong.. Email : mcl@fugro.com.hk



1. INTRODUCTION

1.1 **Background**

- The Kai Tak Development is located in the south-eastern part of Kowloon Peninsula of the HKSAR, comprising the apron and runway areas of the former Kai Tak Airport and existing waterfront areas at To Kwa Wan, Ma Tau Kok, Kowloon Bay, Kwun Tong and Cha Kwo Ling.
- 1.1.2 Contract No. KL/2014/03 is the works package to construct an approximately 420m long supporting underground structure (SUS) underneath Shing Cheong Road and Cheung Yip Street. The EM&A programme under this Contract is governed by three EPs (EP-337/2009, EP-339/2009/A and EP-451/2013) and two EM&A Manuals (AEIAR-130/2009 and AEIAR-174/2013). The Works to be executed under this Contract and corresponding EPs include but not be limited to the following main items:

EP-451/2013 - Trunk Road T2

Construction of approximately 420m long supporting underground structure (SUS) (i) including diaphragm walls, barrettes, piled foundation, top and bottom slabs, end wall and adits underneath Shing Cheong Road and Cheung Yip Street;

EP-337/2009 - New Distributor Roads Serving the Planned Kai Tak Development

- Widening and re-alignment of Cheung Yip Street of approximately 330m long and associated footpaths:
- Demolition, reconstruction and widening of Shing Cheong Road of approximately 410m (iii) long and associated footpaths;
- Construction of drainage outfall and modification of existing seawall; (iv)
- Construction of ancillary works including surface drainage, sewerage, water, fire (v) fighting, street lighting, street furniture, road marking, road signage, utilities and services, irrigation and landscape works.

EP-339/2009/A - Decommissioning of the Remaining Parts (Ex-GFS Building, Radar Station and Hong Kong Aviation Club) of the former Kai Tak Airport

(vi) Demolition of RADAR Tower and guard house;

Other works not covered by any EP

- Construction of two subways between Phase II of New Acute Hospital (Site A) and Hong Kong Children's Hospital (Site C), and between Phase I of New Acute Hospital (Site B) and Site C;
- (viii) Construction of District Cooling System (DCS) along Cheung Yip Street and Shing Cheong Road
- The location and boundary of the site is shown in **Figure 1**.
- This Monthly EM&A report is required under EP-337/2009 Condition 3.3, EP-339/2009/A Condition 3.3 and EP-451/2013 Condition 3.4. It is to report the results and findings of the EM&A programme required in the EM&A Manuals.
- This is the seventh monthly EM&A Report which summaries the impact monitoring results and audit findings for the Project within the period between 1 September 2016 and 30 September 2016.

Room 723 & 725, 7/F, Block B, Profit Industrial Building,

: (852)-24508238 : (852)-24508032 1-15 Kwai Fung Crescent, Kwai Fong, Hong Kong.. Email : mcl@fugro.com.hk



1.2 **Project Organization**

- The project proponent was the Civil Engineering and Development Department, HKSAR 1.2.1 (CEDD), Hyder Meinhardt Joint Venture (HMJV) was commissioned by CEDD as the Engineer for the Project. Ramboll Environ Hong Kong Limited was commissioned as the Independent Environmental Checker (IEC). China Road and Bridge Corporation (Hong Kong) (CRBC) was appointed as the main contractor for the construction works under the contract KL/2014/03. MateriaLab Consultants Limited (MCL) was appointed as the Environmental Team (ET) by CEDD to implement the EM&A programme for the Project.
- 1.2.2 The organization structure is shown in Appendix B. The key personnel contact names and numbers for the Project are summarized in Table 1.1.

Table 1 1 Contact Information of Key Personnel

Table 1.1 Contact information of Key Fersonner					
Party	Position	Name	Telephone	Fax	
Project Proponent (CEDD)	Co-ordinator	Ms. Amy Chu	3106 3172	2369 4980	
Engineer's Representative (HMJV)	Chief Resident Engineer	Mr. W. K., Chris Wong	3742 3803	3742 3899	
IEC (Ramboll Environ Hong Kong Limited)	Independent Environmental Checker	Mr. F. C. Tsang	3465 2888	3465 2899	
Main Contractor (CRBC)	Site Agent	Mr. Chan See Wai, Arnold	9380 4110	2283 1689	
Main Contractor (CRBC)	Environmental Officer	Mr. Andy Choy	6278 2693	2283 1689	
ET (MCL)	Environmental Team Leader	Mr. Colin Yung	3565 4114	3565 4160	

1.3 **Construction Programme and Activities**

- 1.3.1 The construction of the Project commenced in February 2016 and is expected to complete in 2020. The construction programme is shown in **Appendix A**.
- 1.3.2 A summary of the major construction activities undertaken in the reporting month were:
 - Carrying out pre-drilling:
 - Construction of guide walls and temporary D-walls;
 - Construction of Socketed H piles;
 - Temporary utility diversion;
 - Excavation and Earth Lateral Support (ELS) construction for Supporting Underground Structure (SUS) and Subway B:
 - Demolition of Radar Tower:
 - Construction of temporary road diversion of Shing Cheong Road
 - Construction of District Cooling System Works; and
 - Implementation of Temporary Traffic Arrangement (TTA).

Room 723 & 725, 7/F, Block B, Profit Industrial Building, 1-15 Kwai Fung Crescent, Kwai Fong,

: (852)-24508238 : (852)-24508032 Hong Kong. Email : mcl@fugro.com.hk



1.4 Inter-relationship with the environmental protection/ mitigation measures with the construction programme

- According to the construction activities in the construction programme mentioned in Section 1.4.1 1.3.2, the following environmental protection/ mitigation measures including Air Quality Impact, Construction Noise Impact, Water Quality Impact, Chemical and Waste Management, Landscape and Visual Impact shall be implemented:
 - Sufficient watering of the works site with the active dust emitting activities;
 - Limitation of the speed for vehicles on unpaved site roads;
 - Properly cover or enclosure of the stockpiles and dusty materials;
 - Good site practices on loading dusty materials;
 - Providing sufficient vehicles washing facilities at every vehicle exit point;
 - Good maintenance to the plant and equipment;
 - Use of guieter plant and Quality Powered Mechanical Equipment (QPME);
 - Use of acoustic fabric and noise barrier;
 - Using the approved Non-road Mobile Machineries (NRMMs);
 - Proper storage and handling of chemical:
 - Appropriate desilting, oil interceptors or sedimentation devices provided on site for treatment before discharge;
 - Onsite waste sorting and implementation of trip ticket system;
 - Training of the site personnel in proper waste management and chemical waste handling procedures;
 - Proper storage of the construction materials:
 - Erection of decorative screen hoarding:
 - Strictly following the Environmental Permits and Licenses:
 - Provide sufficient mitigation measures as recommended in Approved EIA Reports

Room 723 & 725, 7/F, Block B, Profit Industrial Building,

: (852)-24508238 1-15 Kwai Fung Crescent, Kwai Fong, : (852)-24508032 Hong Kong.. Email : mcl@fugro.com.hk



1.5 Status of Environmental Licences, Notifications and Permits

A summary of the relevant environmental licenses, permits and/or notifications on 1.5.1 environmental protection for this Contract is presented in Table 1.2.

Table 1.2 Relevant Environmental Licenses, Permits and/or Notifications

Table 1.2 Relevant Litvironnental Licenses, Fermits and/or Notifications					
Environmental License / Permit / Notification	Reference Number	Valid From	Valid Till		
Environmental Permit	EP-337/2009 EP-339/2009/A EP-451/2013	23 April 2009 18 June 2009 19 September 2013	Not Applicable Not Applicable Not Applicable		
Notification pursuant to Air Pollution (Construction Dust) Regulation	395601	16 November 2015	Not Applicable		
Billing Account for Waste Disposal	A/C No.: 7023814	30 November 2015	Not Applicable		
Construction Noise Permit	GW-RE0538-16	1 June 2016	30 November 2016		
Construction Noise Permit	PP-RE0013-16	16 May 2016	15 November 2016		
Wastewater Discharge License	WT00023125-2015	6 January 2016	31 January 2021		
Chemical Waste Producer License	5213-247-C1232-12	23 November 2015	Not Applicable		

Room 723 & 725, 7/F, Block B, Profit Industrial Building,

: (852)-24508238 1-15 Kwai Fung Crescent, Kwai Fong, : (852)-24508032 Fax Hong Kong.. Email : mcl@fugro.com.hk



2. **AIR QUALITY**

2.1 **Monitoring Requirement**

In accordance with the approved EM&A Manuals, 24-hour Total Suspended Particulates (TSP) level at the designated air quality monitoring station is required. Impact 24-hour TSP monitoring should be carried out at least once every 6 days. In case of complaints, 1-hour TSP monitoring should be carried out at least 3 times per 6 days when the highest dust impacts are likely to occur. The Action and Limit Levels of the air quality monitoring are given in Appendix C.

2.2 **Monitoring Equipment**

The 24-hour TSP air quality monitoring was performed using High Volume Air Samplers (HVS) located at each of the designated monitoring station. Portable TSP Monitors would be used in case of complaints for 1-hour TSP monitoring.

Table 2.1 summarizes the equipment used in air quality monitoring.

Table 2.1 Air Quality Monitoring Equipment

Item	Brand	Model	Equipment	Serial Number
1		TE-5170 (TSP)	High Volume Sampler	
		TE-300-310X	- Mass Flow Controller	2037
	Tisch	TE-5005X	- Blower Motor Assembly	3482
		TE-5007X	- Mechanical Timer	4488
		TE-5009X	- Continuous Flow Recorder	4371
2		TE-5170 (TSP)	High Volume Sampler	
		TE-300-310X	- Mass Flow Controller	2364
	Tisch	TE-5005X	- Blower Motor Assembly	3478
		TE-5007X	- Mechanical Timer	4492
		TE-5009X	- Continuous Flow Recorder	4377
3		TE-5170 (TSP)	High Volume Sampler	
		TE-300-310X	- Mass Flow Controller	2618
	Tisch	TE-5005X	- Blower Motor Assembly	3838
	G3031		- Mechanical Timer	2251
		G1051	- Continuous Flow Recorder	2307
4	Tisch	TE-5025A	HVS Sampler Calibrator	0438320 / 2456
5	*Sibata	Model LD-3B	Sibata Portable TSP Monitors	NA

Note:

No complaint of air quality was received. Therefore, no impact 1-hour TSP monitoring was conducted.

2.3 **Monitoring Methodology**

2.3.1 24-hour TSP air quality monitoring

HVS Installation

The following guidelines were adopted during the installation of HVS:

- Sufficient support is provided to secure the samplers against gusty wind.
- No two samplers are placed less than 2 meters apart.

Room 723 & 725, 7/F, Block B, Profit Industrial Building, 1-15 Kwai Fung Crescent, Kwai Fong,

: (852)-24508238 Fax : (852)-24508032 Hong Kong.. Email : mcl@fugro.com.hk



- The distance between the sampler and an obstacle, such as buildings, is at least twice the height that the obstacle protrudes above the sampler.
- A minimum of 2 meters of separation from walls, parapets and penthouses is required for rooftop samples.
- A minimum of 2 meters separation from any supporting structure, measured horizontally is required.
- No furnaces or incineration flues are nearby.
- Airflow around the samplers is unrestricted.
- The samplers are more than 20 meters from the drip line.
- Any wire fence and gate, to protect the sampler, should not cause any obstruction during monitoring.

Filters Preparation

Fiberglass filters (provided by the HOKLAS accredited laboratory) shall be used (Note: these filters have a collection efficiency of larger than 99% for particles of 0.3 µm diameter). A HOKLAS accredited laboratory (ALS Technichem (HK) Pty Ltd.) is responsible for the preparation of 24-hr conditioned and pre-weighed filter papers for monitoring team.

All filters are equilibrated in the conditioning environment for 24 hours before weighing. The conditioning environment temperature is around 25°C and not variable by more than ±3°C; the relative humidity (RH) is < 50% and not variable by more than ±5%. A convenient working RH is 40%.

Operating / Analytical Procedures

Operating / analytical procedures for the air quality monitoring are highlighted as follows:

- Prior to the commencement of the dust sampling, the flow rate of the HVS are properly set (between 0.6 m³/min and 1.7 m³/min) in accordance with the EM&A manual. The flow rate shall be indicated on the flow rate chart.
- The power supply shall be checked to ensure the samplers worked properly.
- On sampling, the samplers shall be operated for 5 minutes to establish thermal equilibrium before placing any filter media at the designated air quality monitoring station.
- The filter holding frame is then removed by loosening the four nuts and carefully a weighted and conditioned filter is centered with the stamped number upwards, on a supporting screen.
- The filter shall be aligned on the screen so that the gasket formed an airtight seal on the outer edges of the filter. Then the filter holding frame is tightened to the filter holder with swing bolts. The applied pressure should be sufficient to avoid air leakage at the edges.
- The shelter lid shall be closed and secured with the aluminum strip.
- The timer is then programmed. Information shall be recorded on the record sheet, which included the starting time, the weather condition and the filter number (the initial weight of the filter paper can be found out by using the filter number).
- After sampling, the filter shall be removed and sent to laboratory for weighing. The elapsed time is also recorded.
- Before weighing, all filters are equilibrated in a conditioning environment for 24 hours. The conditioning environment temperature should be between 25°C and 30°C and not vary by more than ±3°C; the relative humidity (RH) should be < 50% and not vary by more than ±5%. A convenient working RH is 40%. Weighing results are returned to MCL for further analysis of TSP concentrations collected by each filter.

Room 723 & 725, 7/F, Block B, Profit Industrial Building, 1-15 Kwai Fung Crescent, Kwai Fong,

: (852)-24508238 : (852)-24508032 Hong Kong.. Email : mcl@fugro.com.hk



2.3.2 1-hour TSP air quality monitoring

Operating / Analytical Procedures

The measuring procedures of the 1-hr dust meter are in accordance with the Manufacturer's instruction Manual as follows:

- Pull up the air sampling inlet cover
- Change the Mode 0 to BG once
- Push Start/Stop switch once
- Turn the knob to SENSI.ADJ and press it
- Push Start/Stop switch once
- Return the knob to the position MEASURE slowly
- Push the timer set switch to set measuring time
- Remove the cap and make a measurement

2.4 Maintenance / Calibration

24-hour TSP air quality monitoring

The following maintenance / calibration are required for the HVS:

- The high volume motors and their accessories are properly maintained. Appropriate maintenance such as routine motor brushes replacement and electrical wiring checking are made to ensure that the equipments and necessary power supply are in good working condition.
- All HVS shall be calibrated (five point calibration) using Calibration Kit upon installation and thereafter in every 3 months.
- A copy of the calibration certificates for the HVS and calibrator are provided in **Appendix** D.

2.4.2 1-hour TSP air quality monitoring

The portable TSP monitor should be calibrated at 1 year intervals

2.5 **Monitoring Locations**

- According to the EM&A Manual, three air quality monitoring locations, namely KTD1, KTD2 and KER1, are covered by this Contract within the South Apron Area of Former Kai Tak Airport. The other two air quality monitoring locations, which are identified in Cha Kwo Ling area, are farther than 500m away from the site boundary and thus not covered by this Contract. The monitoring works in Cha Kwo Ling area are covered by other Contract(s) respectively.
- 2.5.2 According to the approved alternative baseline air quality and noise monitoring locations (EPD reference: EP2/K19/A/21 Pt.5), the original monitoring locations (KTD1, KTD2 and KER1) are proposed to be replaced by alternative monitoring locations (KTD1a, KTD2a and KER1a) for air quality monitoring, they are summarized in Table 2.2 and shown in Figure 2.

Room 723 & 725, 7/F, Block B, Profit Industrial Building,

: (852)-24508238 1-15 Kwai Fung Crescent, Kwai Fong, : (852)-24508032 Fax Hong Kong.. Email : mcl@fugro.com.hk



Table 2.2 **Location of Air Quality Monitoring Station**

Monitoring Station	Location
KTD1a	Centre of Excellence in Paediatrics (Children's Hospital)
KTD2a	G/IC Zone next to Kwun Tong Bypass (Future Hospital at Site 3C1)
KER1a	Site Boundary at Cheung Yip Street

2.6 **Results and Observations**

- 2.6.1 The schedule of air quality monitoring in reporting month is provided in **Appendix E**.
- 2.6.2 No Action / Limit Level exceedance was recorded for 24-hr TSP at KTD1a, KTD2a and KER1a in the reporting month.
- 2.6.3 No complaint of air quality was received. Therefore, no impact 1-hour TSP monitoring was conducted in the reporting month.
- During the reporting month, major dust sources including loading and unloading of C&D wastes, vehicles movement were observed in the site. Non-project related construction activities at the nearby construction site and road traffic along Shing Cheong Road, Cheung Yip Street and the Kwun Tong By-pass were observed. The above factors may affect the monitoring results.
- 2.6.5 The weather conditions during the monitoring are provided in **Appendix K**.
- 2.6.6 The monitoring data of 24-hr TSP are summarized in Table 2.3. Detailed monitoring data are presented in Appendix F.

Summary of 24-hr TSP Monitoring Results Table 2.3

Parameter	Monitoring Station	Average (µg/m³)	Range (μg/ m³)	Action Level (µg/ m³)	Limit Level (µg/ m³)
24-hr TSP	KTD1a	98	59 – 125	177	
in μg/m ³	KTD2a	57	36 – 83	157	260
πι μg/πι	KER1a	123	63 – 147	172	

2.6.7 The Event and Action Plan for air quality is given in **Appendix H**.

2.7 Comparison of 24-hr TSP Monitoring Results with EIA Predictions

The monitoring data of 24-hr TSP was compared with the EIA predictions as summarized in 2.7.1 **Table 2.4.**

Room 723 & 725, 7/F, Block B, Profit Industrial Building,

: (852)-24508238 1-15 Kwai Fung Crescent, Kwai Fong, Fax : (852)-24508032 Hong Kong.. Email : mcl@fugro.com.hk



Table 2.4 Comparison of 24-hr TSP data with EIA predictions

Monitoring Station	Receiver Reference	Predicted Maximum 24-hour TSP Concentration (µg/m³)	24-hour TSP concentration in September 2016 (µg/m³)	Average 24-hour TSP concentration in September 2016 (µg/m³)
KTD1a	KTD3	126	59 – 125	98
KTD2a	-	-	36 – 83	57
KER1a	KTD6	169	63 – 147	123

Note:

For KTD2a, there was no receiver reference in the EIA report, EIAR-174/2013. Predicted Maximum TSP Concentration extracted from Table 4.14 of EIA Report, EIAR-174/2013.

2.7.2 The 24-hour TSP monitoring results were below the Predicted Maximum 24-hr TSP concentration in the approved Environmental Impact Assessment (EIA) Report and no Action / Limit Level exceedance was recorded in the reporting period.

Room 723 & 725, 7/F, Block B, Profit Industrial Building,

: (852)-24508238 1-15 Kwai Fung Crescent, Kwai Fong, : (852)-24508032 Fax Hong Kong.. Email : mcl@fugro.com.hk



3. **NOISE**

3.1 **Monitoring Requirement**

In accordance with the approved EM&A Manuals, Leg (30min) monitoring is conducted for at least once a week during the construction phase between 0700 and 1900 on normal weekdays at the designated monitoring locations.

3.2 **Monitoring Equipment**

The sound level meter used in noise monitoring will comply with the International Electrotechnical Commission Publication (IEC) 651:1979 (Type 1) and 804:1985 (Type 1) specifications as referred to in the Technical Memorandum issued under the Noise Control Ordinance (NCO).

Sound level calibrator will be used for the on-site calibration of the meter. This calibrator complies with the IEC Publication 942 (1988) Class 1 and ANSI S1.40 - 1984. Noise measurements were only accepted to be valid if the calibration levels from before and after the measurement agree to within 1.0dB.

Measurements shall be recorded to the nearest 0.1dB. This noise monitors are programmed to measure A-weighted equivalent continuous sound pressure level at 30-minute intervals between 0700 and 1900 on normal weekdays at least once a week when construction activities are underway.

Table 3.1 summarizes the noise monitoring equipment model being used for this project.

Table 3.1 Noise Monitoring Equipment

I abic 3	able 5:1 Noise Monitoring Equipment					
Item	Brand	Model	Equipment	Serial Number		
1	Casella	CEL-63X Series	Integrating Sound Level Meter	3321823		
2	Casella	CEL-63X Series	Integrating Sound Level Meter	3756084		
3	Casella	CEL-63X Series	Integrating Sound Level Meter	3756127		
4	Casella	CEL-120/1	Calibrator	5230736		
5	Casella	CEL-120/1	Calibrator	5230742		
6	Casella	CEL-120/1	Calibrator	4358251		
7	Smart Sensor	AR816+	Wind Speed Anemometer	MC-A-001		

3.3 **Monitoring Parameters and Frequency**

Table 3.2 presents the noise monitoring parameters and frequencies.

Monitoring Parameters and Frequencies of Noise Monitoring Table 3.2

Parameter	Frequency and Period
LAeq (30min)	At each station at 0700-1900 hours on normal weekdays at a frequency
L10 and L90 will be recorded for reference	of once a week

Room 723 & 725, 7/F, Block B, Profit Industrial Building, 1-15 Kwai Fung Crescent, Kwai Fong,

: (852)-24508238 Fax : (852)-24508032 Hong Kong. Email : mcl@fugro.com.hk



3.4 **Monitoring Methodology**

The monitoring procedures are as follows:

- The monitoring station is set at a point 1m from the exterior of the sensitive receivers building façade and set at a position 1.2m above the ground.
- The battery condition is checked to ensure good functioning of the meter.
- Parameters such as frequency weighting, the time weighting and the measurement time are set as follows:

frequency weighting: A

time weighting: Fast

measurement time: Weekly 30 minutes between 0700-1900 on normal weekdays

- Prior to and after noise measurement, the meter shall be calibrated using the calibrator for 94.0 dB at 1000 Hz. If the difference in the calibration level before and after measurement is more than 1.0 dB, the measurement will be considered invalid and repeat of noise measurement is required after re-calibration or repair of the equipment.
- Noise monitoring should be cancelled in the presence of fog, rain, and wind with a steady speed exceeding 5 m/s, or wind with gusts exceeding 10 m/s.
- Noise measurement should be paused during periods of high intrusive noise if possible and observation shall be recorded when intrusive noise is not avoided.
- At the end of the monitoring period, the Leg, L10 and L90 are recorded. In addition, site conditions and noise sources are recorded on a standard record sheet.

3.5 **Maintenance / Calibration**

Maintenance and Calibration procedures are as follows:

- The microphone head of the sound level meter and calibrator should be cleaned with a soft cloth at quarterly intervals.
- The sound level meter and calibrator should be calibrated annually by a HOKLAS laboratory.
- Relevant calibration certificates are provided in **Appendix D**.

3.6 **Monitoring Locations**

- According to the EM&A Manual, three noise monitoring locations, namely KTD1, KTD2 and KER1, are covered by this Contract within the South Apron Area of Former Kai Tak Airport. The other two noise quality monitoring locations, which are identified in Cha Kwo Ling area, are farther than 300m away from the site boundary and thus not covered by this Contract. The monitoring works in Cha Kwo Ling area are covered by other Contract(s) respectively.
- 3.6.2 According to the approved alternative baseline air quality and noise monitoring locations (EPD reference: EP2/K19/A/21 Pt.5), the original monitoring locations (KTD1, KTD2 and KER1) are proposed to be replaced by alternative monitoring locations (KTD1a, KTD2a and KER1a) for noise monitoring, they are summarized in **Table 3.3** and shown in **Figure 2**.

Room 723 & 725, 7/F, Block B, Profit Industrial Building,

: (852)-24508238 1-15 Kwai Fung Crescent, Kwai Fong, Fax : (852)-24508032 Hong Kong.. Email : mcl@fugro.com.hk



Table 3.3 **Location of Noise Monitoring Station**

Monitoring Station	Location
KTD1a	Centre of Excellence in Paediatrics (Children's Hospital)
KTD2a	G/IC Zone next to Kwun Tong Bypass (Future Hospital at Site 3C1)
KER1a	Site Boundary at Cheung Yip Street

3.7 **Results and Observations**

- 3.7.1 The schedule of noise monitoring in reporting month is provided in **Appendix E**.
- 3.7.2 During the monitoring month, at KTD1a, non-project related construction activities at the nearby construction site and road traffic along Shing Cheong Road were observed in the surroundings. At KTD2a, road traffic along the Kwun Tong By-pass was observed. At KER1a, road traffic along Cheung Yip Street was observed. Major noise sources including noise emission from plant & PME and some other construction activities, travel of vehicles, loading and unloading of C&D waste were observed in the site. The above factors may affect the monitoring results.
- No raining and wind with speed over 5 m/s was observed during noise monitoring according to the onsite observation. The weather conditions during the monitoring month are provided in Appendix K.
- 3.7.4 The noise monitoring data are summarized in Table 3.4. Detailed monitoring data are presented in Appendix G.

Table 3.4 **Summary of Noise Impact Monitoring Results**

Time Period	Leq _(30min) dB(A) (Range) Noise Monitoring Stations		Action Level	Limit Level	
	KTD1a	KTD2a	KER1a		
0700-1900 hrs on normal weekdays	68 - 72	61 - 64	68 - 70	When one documented complaint is received	75 dB(A)

Note:

KTD1a: Façade Measurement

KTD2a & KER1a: Free-field measurement (+3dB(A) correction has been applied)

- 3.7.5 No Action / Limit Level exceedance was recorded for construction noise in the reporting month.
- 3.7.6 The Action and Limit Levels for noise impact monitoring have been set are presented in Appendix C.
- 3.7.7 The Event and Action Plan for noise is given in **Appendix H**.

3.8 **Comparison of Noise Monitoring Results with EIA Predictions**

The noise monitoring data was compared with the EIA predictions as summarized in **Table 3.5**. 3.8.1

Room 723 & 725, 7/F, Block B, Profit Industrial Building,

Tel : (852)-24508238 1-15 Kwai Fung Crescent, Kwai Fong, Fax : (852)-24508032 Hong Kong.. Email : mcl@fugro.com.hk



Table 3.5 **Comparison of Noise Monitoring data with EIA predictions**

Monitoring Station	Receiver Reference	Maximum Predicted Mitigated Construction Noise Level, dB(A)	Leq _(30min) dB(A) in September 2016
KTD1a	KTD1	74	68 - 72
KTD2a	KTD2	75	61 - 64
KER1a	KER1	75	68 - 70

Maximum Predicted Mitigated Construction Noise Level extracted from Table 5.13 of EIA Report, EIAR-174/2013.

3.8.2 The impact noise monitoring results in the reporting month did not exceed the Maximum Predicted Mitigated Construction Noise Level in the approved Environmental Impact Assessment (EIA) Report and no Action / Limit Level exceedance was recorded in the reporting period.

Room 723 & 725, 7/F, Block B, Profit Industrial Building, 1-15 Kwai Fung Crescent, Kwai Fong,

: (852)-24508238 : (852)-24508032 Hong Kong.. Email : mcl@fugro.com.hk



4. LANDSCAPE AND VISUAL

4.1 **Audit Requirements**

- 4.1.1 As per the Trunk Road T2 EM&A Manual, the landscape and visual mitigation measures during the construction phase shall be audited by a Registered Landscape Architect, as a member of the Environmental Team, at least once every two weeks to ensure compliance with the intended aims of the measures.
- 4.1.2 According to the Kai Tak Development EM&A Manual, measures to mitigate landscape and visual impacts during construction should be checked to ensure compliance with the intended aims of the measures. The progress of the engineering works shall be regularly reviewed onsite to identify the earliest practical opportunities for the landscape works to be undertaken. The ET shall report on the Contractor's compliance on a weekly basis.

4.2 **Results and Observations**

- 4.2.1 To monitor and audit the implementation of landscape and visual mitigation measures, five weekly Landscape and Visual Site audits were carried out on 1, 8, 14, 21 and 29 September 2016 and three of them, 1, 14 and 29 September 2016 were carried out by a Registered Landscape Architect. The weekly Landscape and Visual Impact reports were counter-signed by IEC as according to the requirement of EM&A Manual (AEIAR-130/2009).
- During the Site audit on 1 September 2016, it is observed that open stockpiles at Portion Q were not fully covered with impervious sheeting. The item was rectified by the Contractor and inspected on 8 September 2016.
- 4.2.3 During the Site audit on 14 September 2016, it is observed that open stockpiles at Portion I were not fully covered by impervious sheeting. The item was rectified by the Contractor and inspected on 21 September 2016.
- During the Site audit on 21 September 2016, it is observed that open stockpiles at Portion F were not fully covered by impervious sheeting. The item was rectified by the Contractor and inspected on 29 September 2016.
- During the Site audit on 29 September 2016, it is observed that open stockpiles at Portion I and X were not fully covered by impervious sheeting. The item was rectified by the Contractor and inspected on 6 October 2016.
- 4.2.6 Should non-compliance of the landscape and visual impact occur, action in accordance to the event action plan presented in **Appendix H** shall be carried out.

Room 723 & 725, 7/F, Block B, Profit Industrial Building, 1-15 Kwai Fung Crescent, Kwai Fong,

: (852)-24508238 : (852)-24508032 Hong Kong.. Email : mcl@fugro.com.hk



5. **WASTE MANAGEMENT**

5.1 **Audit Requirements**

- The effective management of waste arising during the construction phase will be monitored through the site audit programme. Regular audits and site inspections should be carried out to ensure that the recommended good site practices and other mitigation measures are implemented by the Contractor.
- 5.1.2 The audit should look at all aspects of on-site waste management practices including the waste generation, storage, recycling, transport and disposal. The aims of waste audit are:
 - to ensure the waste arising from the works are handled, stored, collected, transferred and disposed of in an environmentally acceptable manner;
 - verify the implementation status and evaluate the effectiveness of the mitigation measures; and
 - to encourage the reuse and recycling of material.

5.2 **Results and Observations**

- C&D materials and wastes sorting were carried out on site. Receptacles were available for 5.2.1 C&D wastes and general refuse collection.
- 5.2.2 The amount of wastes generated by the site activities in the reporting month is shown in Appendix I.
- 5.2.3 The Contractor is advised to properly maintain on site C&D materials and wastes collection, sorting and recording system and maximize reuse / recycle of C&D materials and wastes. The Contractor is reminded to properly maintain the site tidiness and dispose of the wastes accumulated on site regularly and properly.
- The Contractor is reminded that chemical waste containers should be properly treated and stored temporarily in designated chemical waste storage area on site in accordance with the Code of Practice on the Packaging, Labelling and Storage of Chemical Wastes.

Room 723 & 725, 7/F, Block B, Profit Industrial Building,

: (852)-24508238 1-15 Kwai Fung Crescent, Kwai Fong, : (852)-24508032 Hong Kong.. Email : mcl@fugro.com.hk



6. SITE INSPECTION

6.1 **Site Inspection**

- Site inspections were carried out weekly to monitor the implementation of proper environmental pollution control and mitigation measures for the Project. A summary of the mitigation measures implementation schedule is provided in **Appendix J**.
- 6.1.2 In the reporting month, five site inspections were carried out on 1, 8, 14, 21 and 29 September 2016. Two of them, held on 1 and 21 September 2016 were the joint inspections with the IEC, ER, the Contractor and the ET.
- 6.1.3 No outstanding issues were reported during the reporting month. Details of observations recorded during the site inspections are summarized in Appendix M.
- 6.1.4 All the follow-up actions requested by Contractor's ET and IEC during the site inspections were undertaken as reported by the Contractor and confirmed in the following weekly site inspection conducted during the reporting month.

Room 723 & 725, 7/F, Block B, Profit Industrial Building,

: (852)-24508238 1-15 Kwai Fung Crescent, Kwai Fong, : (852)-24508032 Hong Kong.. Email : mcl@fugro.com.hk



7. **ENVIRONMENTAL COMPLAINT AND NON-COMPLIANCE**

7.1 **Environmental Exceedance**

No Action / Limit Level exceedance was recorded for 24-hr TSP and construction noise at KTD1a, KTD2a and KER1a in the reporting month.

7.2 **Complaints, Notification of Summons and Prosecution**

No complaint, inspection notice, notification of summons or prosecution was received in this reporting month. Cumulative complaint log, summaries of complaints, notification of summons and successful prosecutions are presented in Appendix L.

Room 723 & 725, 7/F, Block B, Profit Industrial Building,

: (852)-24508238 1-15 Kwai Fung Crescent, Kwai Fong, : (852)-24508032 Hong Kong.. Email : mcl@fugro.com.hk



8. **IMPLEMENTATION STATUS OF ENVIRONMENTAL MITIGATION MEASURES**

8.1 **Implementation Status**

8.1.1 The Contractor has implemented environmental mitigation measures and requirements as stated in the EIA Reports, the EP and the EM&A Manuals. The implementation status of the mitigation measures during the reporting month is summarized in Appendix J. Status of required submission under the EP during the reporting period is summarized in Table 8.1.

Table 8.1 Status of Required Submission under Environmental Permit

Table 0.1 Otatus of Nequired Submission under Environmental Fermit								
EP Condition	Submission	Submission Date						
EP-337/2009								
Condition 2.3	Management Organization of Main Construction Companies	18/12/2015						
Condition 2.4	Design Drawing of the Project	18/12/2015						
Condition 2.11	Landscape Mitigation Plan(s)	18/12/2015						
Condition 3.3	Monthly EM&A Report (August 2016)	13/9/2016						
EP-339/2009/A	· · · · · · · · · · · · · · · · · · ·							
Condition 2.4	Management Organization of Main Construction Companies	18/12/2015						
Condition 2.5	Design Drawing of the Project	18/12/2015						
Condition 3.3	Monthly EM&A Report (August 2016)	13/9/2016						
EP-451/2013								
Condition 2.3	Management Organization of Main Construction Companies	18/12/2015						
Condition 2.4	Design Drawing of the Project	18/12/2015						
Condition 2.5	Landscape Mitigation Plan(s)	18/12/2015						
Condition 2.10	Supplementary Contamination Assessment Report	18/12/2015						
Condition 3.3	Baseline Monitoring Report	12/2/2016						
Condition 3.4	Monthly EM&A Report (August 2016)	13/9/2016						

Room 723 & 725, 7/F, Block B, Profit Industrial Building,

: (852)-24508238 1-15 Kwai Fung Crescent, Kwai Fong, : (852)-24508032 Hong Kong.. Email : mcl@fugro.com.hk



9. **FUTURE KEY ISSUES**

9.1 **Construction Programme for the Next Two Months**

- Temporary utility diversion:
- Implementation of Temporary Traffic Arragement (TTA);
- Construction of Socket H piles:
- Setting up temporary barging point;
- Excavation and Earth Lateral Support (ELS) for Supporting Underground Structure (SUS) and Subway B;
- Construction of guide walls and D-walls;
- Construction of District Cooling System Works; and
- Demolition of Radar Tower.

Key Issues for the Coming Month 9.2

9.2.1 Potential environmental impacts arising from the above construction activities are mainly associated with construction dust, construction noise, water quality, waste management and landscape and visual impact.

9.3 **Monitoring Schedules for the Next Three Months**

9.3.1 The tentative schedules for environmental monitoring in the coming three months are provided in **Appendix E**.

Room 723 & 725, 7/F, Block B, Profit Industrial Building, 1-15 Kwai Fung Crescent, Kwai Fong, Hong Kong.

: (852)-24508238 : (852)-24508032 Email : mcl@fugro.com.hk



10. CONCLUSIONS

- 10.1.1 24-hour TSP impact monitoring and construction noise monitoring were carried out in the reporting month, no Action / Limit Level exceedance was recorded during the period.
- 10.1.2 No complaint of air quality was received. Therefore, no impact 1-hour TSP monitoring was conducted in the reporting month.
- 10.1.3 Five environmental site inspections were carried out in September 2016. Recommendations on mitigation measures on air quality, water quality, noise, waste management and landscape and visual impact were given to the Contractor for remediating the deficiencies identified during the site inspections.
- 10.1.4 Five weekly Landscape and Visual Site audits were carried out on 1, 8, 14, 21 and 29 September 2016 and three of them, 1, 14 and 29 September 2016 were carried out by a Registered Landscape Architect in the reporting month. The weekly Landscape and Visual Impact reports were counter-signed by IEC as according to the requirement of EM&A Manual (AEIAR-130/2009).
- 10.1.5 Referring to the Contractor's information, no environmental complaint, notification of summons and successful prosecution was received in the reporting month.

10.2 **Comment and Recommendations**

- 10.2.1 The recommended environmental mitigation measures, as proposed in the EIA reports and EM&A Manuals shall be effectively implemented to minimize the potential environmental impacts from the Project. The EM&A programme would effectively monitor the environmental impacts generated from the construction activities and ensure the proper implementation of mitigation measures.
- 10.2.2 According to the environmental audit performed in the reporting month, the following recommendations were made:

Air Quality Impact

Open stockpiles shall be covered by unobtrusive sheeting to prevent dust emission.

Construction Noise Impact

No specific observation was identified in the reporting month.

Water Quality Impact

- Muddy surface runoff shall be avoided entering the discharge channel directly.
- More sand bags shall be provided to direct surface run flowing into the mud pit.
- Sediment accumulated in U-channel shall be cleaned up regularly.

Chemical and Waste Management

- Chemical and Waste Management shall be provided properly.
- The spilled oil shall be removed properly.
- Oil container shall be stored properly.
- General refuse stored in the skip shall be collected regularly.

Room 723 & 725, 7/F, Block B, Profit Industrial Building,

: (852)-24508238 1-15 Kwai Fung Crescent, Kwai Fong, : (852)-24508032 Hong Kong.. Email : mcl@fugro.com.hk



Landscape and Visual Impact

Open stockpiles shall be covered by unobtrusive sheeting to prevent dust and dirt spreading to adjacent landscape areas and vegetation, and to create a neat and tidy visual appearance.

Permit / Licenses

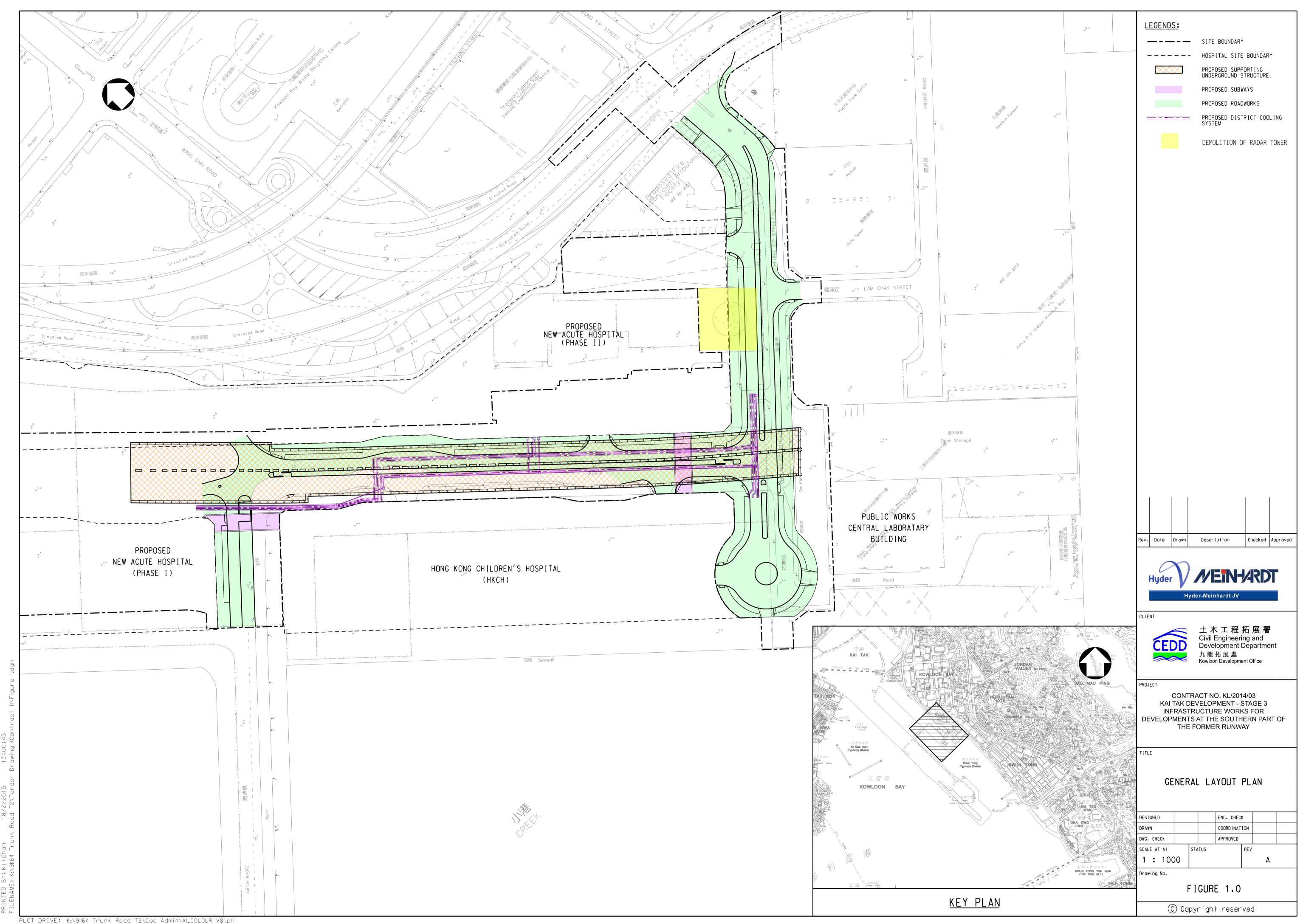
No specific observation was identified in the reporting month.

Room 723 & 725, 7/F, Block B, Profit Industrial Building, 1-15 Kwai Fung Crescent, Kwai Fong, Hong Kong.. : (852)-24508238 : (852)-24508032 : mcl@fugro.com.hk Fax Email



Figure 1

Project General Layout



Room 723 & 725, 7/F, Block B, Profit Industrial Building, 1-15 Kwai Fung Crescent, Kwai Fong, Hong Kong.. Tel : (852)-24508238 Fax : (852)-24508032 Email : mcl@fugro.com.hk



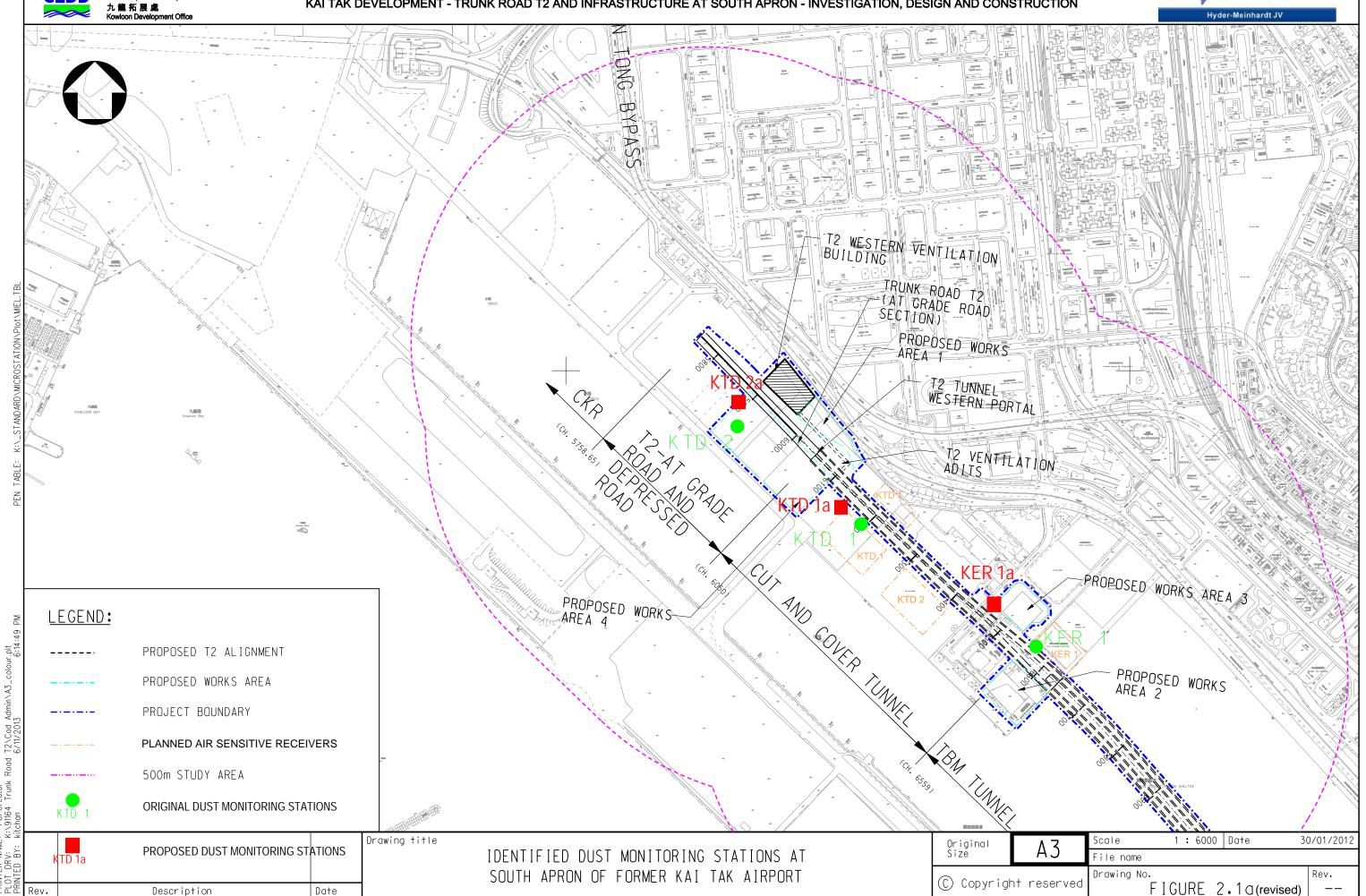
Figure 2

Air and Noise Monitoring Locations

上木工程拓展署
Civil Engineering and
Development Department
九龍拓展處
Kowloon Development Office

AGREEMENT NO. CE 38/2008(HY) KAI TAK DEVELOPMENT - TRUNK ROAD T2 AND INFRASTRUCTURE AT SOUTH APRON - INVESTIGATION, DESIGN AND CONSTRUCTION

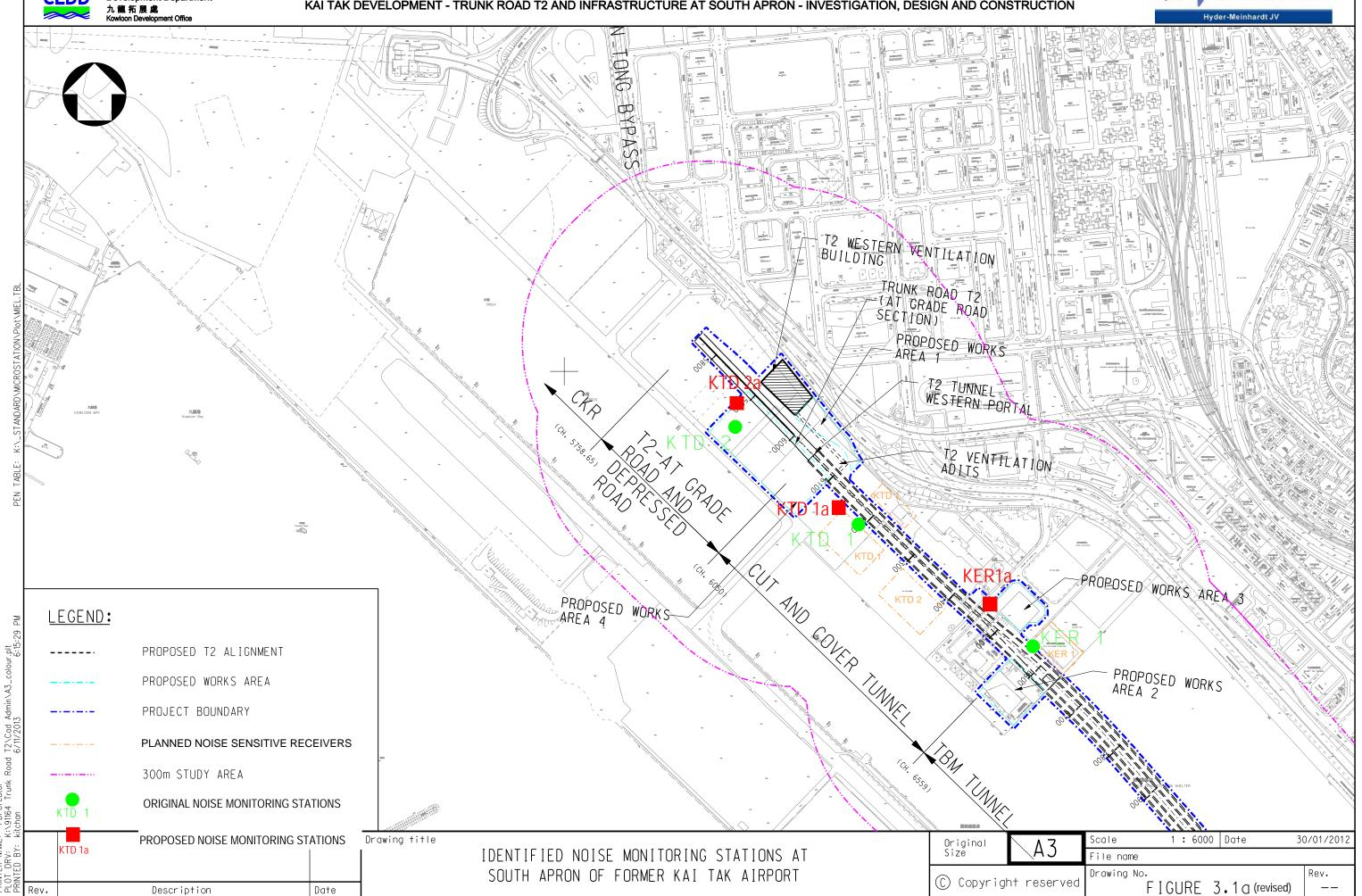




土木工程拓展署
Civil Engineering and
Development Department
九龍拓展處
Kowloon Development Office

AGREEMENT NO. CE 38/2008(HY) KAI TAK DEVELOPMENT - TRUNK ROAD T2 AND INFRASTRUCTURE AT SOUTH APRON - INVESTIGATION, DESIGN AND CONSTRUCTION





Room 723 & 725, 7/F, Block B, Profit Industrial Building, 1-15 Kwai Fung Crescent, Kwai Fong, Hong Kong.. : (852)-24508238 : (852)-24508032 : mcl@fugro.com.hk Tel Fax Email



Appendix A

Construction Programme

Hyder - Meinhardt JV	e Meinhardt JV					y	土木工程拓展署 CEDD Diviling/incerting and Development Department 九度形居意 Kolucio Development Office							
Activity ID Activity Name		Orig Dur	Rem	Start	Finish	just 4	Septe	mber 5		Octobe	er		Novemb	per
				011	00.1	14 21	28 04 11	18 25	02	09	16 23	30	06 13	20 27
	ructure Works for Developments at the Southern Part of the Fo			04-Jan-16 A	08-Jun-19 08-Jun-19									
Project Key Dates		1190	and the second	01-Feb-16 A	A STATE OF THE STATE OF T						•••••			
General Submission				09-May-16 A										
Alternative Design Submission		85		13-Jul-16 A	01-Nov-16									
Package B03 : SUS Tunnel box fr		21		13-Jul-16 A	16-Sep-16			Engineer's review	and approval					
K-PA-ADS-1030 Engineer's review	(A)	21		13-Jul-16 A	16-Sep-16			Engineer's review	and approvar					
	lab and intermediate wall from (CH6+220 to CH6+568)	64	63		01-Nov-16			· Basinasa	review and con	······································				
K-PA-ADS-1410 Engineer's review		21		14-Jul-16 A	20-Sep-16			Engineers	eview and con	Pavis	E SAME ALE SE	A describe a Vette To	. 6 b dec	and Intermediate wa
	it DDA drawing (SUS Top & Base slab and Intermediate wall from CH6+220 to CH6+568)	21	21		11-Oct-16					Kevise	x iesubiliit DDi		r's review and	
K-PA-ADS-1430 Engineer's review	v and approval	21		12-Oct-16	01-Nov-16							Enginee	rs review and	approvai
Programming / Reporting		21	1000	08-Jun-16 A	20-Oct-16									
Works Programme		21		08-Jun-16 A	20-Oct-16			<u></u>						
K-PA-GSP-4300 Acceptance of th	e Works Programme	21	1000	08-Jun-16 A	20-Oct-16						Acceptai	nce of the Works P	rogramme	
Major Temporary Works Des		206		09-May-16 A	14-Jan-17									WY TO THE WAY TO WAR TO
	onstruction of SUS from CH6+220 to CH6+291 in Zone 2 - horizontal members	56		31-Aug-16	25-Oct-16							ELS design for con	struction of St	JS Irom CH6+220 to
5-1100000000000000000000000000000000000	onstruction of SUS from CH6+291 to CH6+568 in Zone 3 to 4 - horizontal members	56	56	2000 CONT. (2000)	12-Dec-16									
	onstruction of subway A (Bay 1&5)	35	35		22-Dec-16								-,	
	onstruction of subway B (Bay 3&4)	35	35		30-Oct-16						,,		for constructi	on of subway B (Bay
K-PA-GSP-6870 Temporary vehic	ular and pedestrian access for HKCH	35	17-01-01	24-Aug-16 A	29-Sep-16				Temporary	vehicular and p	edestrian acces	s for HKCH		
	Isework design for construction of tunnel box structure	35	35		22-Oct-16						Form	work and falsewor	k design for co	onstruction of tunnel
K-PA-GSP-6900 Falsework design	n for construction of top slab of SUS structure	35		22-Nov-16	26-Dec-16									
K-PA-GSP-6940 Temporary work	design for demoliton of the existing radar tower	35	12	09-May-16 A	11-Sep-16		Tem	porary work design f						
K-PA-GSP-7000 ELS design for c	onstruction of DCS	35	35	29-Aug-16 A	04-Oct-16				1	S design for cor		ZS 		
	lsework design for construction of subway structure	35		31-May-16 A	05-Sep-16		Formwork and	falsework design for	construction	of subway struc	ture			
K-PA-GSP-8850 Pumping Test for	r SUS Cofferdam in Zone 3	56	56	07-Sep-16	01-Nov-16							Pumpin	g Test for SUS	Cofferdam in Zone
K-PA-GSP-8870 Pumping Test for	r SUS Cofferdam in Zone 2	56	56		04-Dec-16									
K-PA-GSP-8880 Pumping Test for	r SUS Cofferdam in Zone 4	56	56	20-Nov-16	14-Jan-17									
K-PA-GSP-9000 Temporary support	ort for existing utilities across SUS in Zone 1	35	35	17-Sep-16	21-Oct-16						Tempo	rary support for ex	isting utilities	across SUS in Zone
Major Construction Works N	lethod Statement	177	108	25-May-16 A	16-Dec-16									
K-PA-GSP-7145 Engineer's comm	nents and approval	28	28	31-Aug-16	27-Sep-16					nments and app	roval			
K-PA-GSP-7305 Engineer's comm	nents and approval	28	19	09-Aug-16 A	18-Sep-16			Engineer's cor						
K-PA-GSP-7400 Method statemen	nt for Construction of tunnel box structure	28	28	31-Aug-16	27-Sep-16				Method staten	nent for Constru	ction of tunne	box structure		
K-PA-GSP-7405 Engineer's comm	nents and approval	28	28	28-Sep-16	25-Oct-16							Engineer's commer	its and approv	al
K-PA-GSP-7485 Engineer's comm	nents and approval	28	4	05-Jul-16 A	04-Sep-16		Engineer's com	nents and approval						
K-PA-GSP-7500 Method statemen	nt for Erection and Removal of the temporary support for the utilities	28	28	22-Oct-16	18-Nov-16							C III C C C C C C C C C C C C C C C C C		Method stateme
K-PA-GSP-7505 Engineer's comm	nents and approval	28	28	19-Nov-16	16-Dec-16						***************************************			
K-PA-GSP-7515 Engineer's comm	nents and approval	28	0	25-May-16 A	31-Aug-16		Engineer's comments	ind approval						
Temporary Utility Diversion	Works	169	133	11-Jul-16 A	11-Feb-17									
Temporary Diversion for Waterma	ain Works	92	56	11-Jul-16 A	07-Nov-16									
Laying Proposed (Fresh) Waterma	aln	92	56	11-Jul-16 A	07-Nov-16									•••••
K-PA-TUD-1100 Excavation trend	th for DN600 MS & DI fresh watermain at subway B & zone 1	37	37	01-Aug-16 A	15-Oct-16			•						ermain at subway B &
K-PA-TUD-1110 Erection tempor	ary support to utilities at zone 1	11	11	03-Oct-16	15-Oct-16	1000 C 100 C				E	rection tempor	ary support to utili	ties at zone 1	
K-PA-TUD-1120 Laying DN600 M	AS & DI fresh watermain at subway B & zone 1	17	17	03-Oct-16	22-Oct-16						Layin			ain at subway B & zo
K-PA-TUD-1150 DN600 DI conne	ected (X1 and X2)	0	0		07-Nov-16	 							DN600 DI co	onnected (X1 and X2





3 MRP Sep 2016 - Nov 2016 Data Date: 31-Aug-16 Run Date: 10-Sep-16

Project ID:09 3MPR Sep-Nov 2	2016
Layout: KL201403 WP2 3MRI	•
Page 1 of 6	

Date	Revision	Checked	Approved
20-Jul-16	WP Rev.2		
31-Aug-16	Sep 16- Nov 16		

Hyder MEINHARDT KL/2014/03 Kai Tak Development - Stage 3 Infrastructure Works for Developments at the Southern Part of the Former Runway 九龍拓展虚 Rem 07-Nov-16 K-PA-TUD-1170 DN600 DI connected (X3) 0 Laying DN450 DI fresh watermain (buried) at zone 2 to 4 40 4 11-Jul-16 A 03-Sep-16 K-PA-TUD-2020 Laying DN450 DI fresh watermain (buried) at zone 2 to 4 DN450 DI connected (X4) K-PA-TUD-2050 DN450 DI connected (X4) 0 27-Sep-16 Excavation trench for DN300 DI fresh watermain at zone 4 Excavation trench for DN300 DI fresh watermain at zone 4 22 22 19-Sep-16 15-Oct-16 K-PA-TUD-2100 Laying DN300 DI fresh watermain at zone 4 18 26-Sep-16 18-Oct-16 K-PA-TUD-2120 Laying DN300 DI fresh watermain at zone 4 18 DN300 DI connected (X5) 0 29-Oct-16 K-PA-TUD-2140 DN300 DI connected (X5) ◆ DN300 DI connected (X6) 29-Oct-16 K-PA-TUD-2150 DN300 DI connected (X6) 48 11-Jul-16 A 28-Oct-16 Laying Proposed (Salt) Watermain 84 Excavation trench for DN300 MS salt watermain at subway B & zone K-PA-TUD-1200 Excavation trench for DN300 MS salt watermain at subway B & zone 1 37 01-Aug-16 A Laying DN300 MS salt watermain at subway B & zone 1 K-PA-TUD-1220 Laying DN300 MS salt watermain at subway B & zone 1 11 11 03-Oct-16 15-Oct-16 ◆ DN300 DI connected (Y1 and Y2) 0 0 28-Oct-16 K-PA-TUD-1250 DN300 DI connected (Y1 and Y2) Laying DN300 DI salt watermain (buried) at zone 2 to 4 K-PA-TUD-2220 Laying DN300 DI salt watermain (buried) at zone 2 to 4 40 4 11-Jul-16 A 03-Sep-16 ◆ DN300 DI connected (Y3) 29-Sep-16 K-PA-TUD-2250 DN300 DI connected (Y3) 0 Excavation trench for DN250 DI salt watermain at zone 4 22 22 19-Sep-16 15-Oct-16 K-PA-TUD-2300 Excavation trench for DN250 DI salt watermain at zone 4 Laying DN250 DI salt watermain at zone 4 K-PA-TUD-2320 Laying DN250 DI salt watermain at zone 4 18 18 26-Sep-16 18-Oct-16 ♦ DN250 DI connected (Y4) 28-Oct-16 K-PA-TUD-2340 DN250 DI connected (Y4) ◆ DN250 DI connected (Y5) K-PA-TUD-2350 DN250 DI connected (Y5) 0 28-Oct-16 Temporary Diversion for Drainage Works 129 129 05-Sep-16 11-Feb-17 Diversion of 2100 storm drain at zone 4 K-PA-TUD-2400 Diversion of 2100 storm drain at zone 4 22 22 05-Sep-16 30-Sep-16 K-PA-TUD-2500 Excavation and laying of DN600 MS pipe and manhole (N-CP-1) at zone 4 for HKCH connection 25 25 16-Nov-16 14-Dec-16 K-PA-TUD-2600 Excavation and laying of DN300 MS pipe and manhole (FMH23-15D) at zone 4 70 70 11-Feb-17 16-Nov-16 Temporary Diversion for CLP Cable at CH6+560 60 60 20-Sep-16 30-Nov-16 Trench ex cavation for cable diversion at z K-PA-TUD-3300 Trench ex cavation for cable diversion at zone 4 - stage 1 35 35 20-Sep-16 K-PA-TUD-3500 Trench ex cavation for cable diversion at zone 4 - stage 2 25 25 02-Nov-16 30-Nov-16 28 28 19-Sep-16 22-Oct-16 Temporary Diversion for Gas Pipe Excavation trench for gas pipe diversion at zone 4 22 22 19-Sep-16 15-Oct-16 K-PA-TUD-3100 Excavation trench for gas pipe diversion at zone 4 Laying gas pipe and connection at zone 4 22 22 26-Sep-16 22-Oct-16 K-PA-TUD-3200 Laying gas pipe and connection at zone 4 60 60 13-Sep-16 24-Nov-16 Temporary Diversion for Sewage Rising Main 60 60 13-Sep-16 24-Nov-16 K-PA-TUD-1600 Construction of DN750 sewage pipe and manhole - stage 1 Construction of DN450 sewerage pipe at 7 K-PA-TUD-2750 Construction of DN450 sewerage pipe at zone 2 - stage 1 13-Sep-16 01-Nov-16 Temporary Diversion for Telecommunication Cable 18 28-Nov-16 17-Dec-16 K-PA-TUD-4000 Diversion of Fibre optical cable (PCCW) 18 18 28-Nov-16 17-Dec-16 K-PA-TUD-4050 Diversion of Fibre optical cable (HGC) 18 18 28-Nov-16 17-Dec-16 63 22-Jul-16 A 01-Nov-16 Temporary Traffic Management 63 31-Jul-16 A 01-Nov-16 90 Temp Traffic Arrangement Schemes Submit and approval of TTA schemes-TTA 63 31-Jul-16 A 01-Nov-16 K-PA-TTA-8100 Submit and approval of TTA schemes-TTA stage 2 for D-wall W/B at Zone 2 90 20 22-Jul-16 A 20-Sep-16 Implementation of Temporary Traffic Arrangement ◆ TTA stage 1A - Road diversion at Shing Cheong Road for D-wall W/B and End wall K-PA-TTA-2000 TTA stage 1A - Road diversion at Shing Cheong Road for D-wall W/B and End wall 0 0 20-Sep-16 Implementation of TTA (056D) phase 3 - suspension of 10 carparks at Cheung Yip Street Implementation of TTA (056D) phase 3 - suspension of 10 carparks at Cheung Yip Street 20 22-Jul-16 A 19-Sep-16 K-PA-TTA-2300 Implementation of TTA (064) phase 4a - suspension of 6 carparks at Cheung Yip Street K-PA-TTA-2400 Implementation of TTA (064) phase 4a - suspension of 6 carparks at Cheung Yip Street 19 19 01-Sep-16 19-Scp-16 Implementation of TTA (064) phase 4b - suspension of 8 carparks at Cheung Yip Street K-PA-TTA-2450 Implementation of TTA (064) phase 4b - suspension of 8 carparks at Cheung Yip Street 18 18 01-Sep-16 18-Sep-16 Implementation of TTA phase 5 - suspension of 5 carparks & 10 motarcycle carparks at Cheung Yip Street 19-Sep-16 K-PA-TTA-2500 Implementation of TTA phase 5 - suspension of 5 carparks & 10 motarcycle carparks at Cheung Yip Street 7 13-Sep-16 Erection of notification sign boards for temporary road diversion K-PA-TTA-2600 Erection of notification sign boards for temporary road diversion 15 15 01-Sep-16 19-Sep-16 Construction of Temporary Diversion Road for Shing Cheong Road (TTA stage IA) 16 25-Jul-16 A 19-Sep-16





3 MRP Sep 2016 - Nov 2016

Data Date: 31-Aug-16 Run Da

Project ID :09 3MPR Sep-Nov 2016 Layout : KL201403 WP2 3MRP Page 2 of 6

Date	Revision	Checked	Approved
20-Jul-16	WP Rev.2		
31-Aug-16	Sep 16- Nov 16		

Hyder MEINHARDT KL/2014/03 Kai Tak Development - Stage 3 Infrastructure Works for Developments at the Southern Part of the Former Runway 九瓢拓展点 Orig Rem 11 18 25 Construction of footpath (CH220 to CH360) 12 5 25-Jul-16 A 05-Sep-16 K-PA-TTA-5100 Construction of footpath (CH220 to CH360) Construction of concrete pavement (CH60 to CH200) 9 08-Aug-16 A 09-Sep-16 K-PA-TTA-5150 Construction of concrete pavement (CH60 to CH200) Construction of footpath and U-channel (CH60 to CH220) K-PA-TTA-5200 Construction of footpath and U-channel (CH60 to CH220) 9 13-Aug-16 A 09-Sep-16 Construction of concrete pavement (HKCH Access) Construction of concrete pavement (HKCH Access) 5 09-Sep-16 14-Sep-16 K-PA-TTA-5250 Construction of footpath (Remaining) 5 10-Sep-16 15-Sep-16 K-PA-TTA-5300 Construction of footpath (Remaining) Installation of street lighting 6 01-Sep-16 07-Sep-16 K-PA-TTA-5350 Installation of street lighting Setup the TTA 10 03-Sep-16 14-Sep-16 K-PA-TTA-5400 Setup the TTA Road marking 3 15-Sep-16 19-Sep-16 K-PA-TTA-5450 Road marking 29-Oct-16 29-Oct-16 Interfacing Works · Joint inspection and handover to connecting w K-PA-INT-1000 Joint inspection and handover to connecting watermain (HKCN) 0 0 29-Oct-16 738 01-Feb-16 A 07-Sep-18 Materials Procurement (Major Materials) 83 10-Jun-16 A 21-Nov-16 ELS struct / waling Manufacti 138 83 10-Jun-16 A 21-Nov-16 K-PA-MP-1160 Manufacturing & delivery to site for Zone 1 360 180 01-Feb-16 A 26-Feb-17 Steel H-Pile 360 180 01-Feb-16 A 26-Feb-17 K-PA-MP-1250 Manufacturing & delivery to site 720 720 18-Sep-16 07-Scp-18 Chilled Water Pipes - DCS · Place Order K-PA-MP-1300 Place Order 0 18-Sep-16 720 720 18-Sep-16 K-PA-MP-1350 Manufacturing & delivery to site 1190 1012 11-Mar-16 A 08-Jun-19 **Prelimiaries** 1190 1012 11-Mar-16 A 08-Jun-19 K-DR-PRE-1800 Submission of time-lapsed photographs and viedo 36 31-May-16 A 06-Oct-16 Barge Loading Facilities Submit temporary works design and method statement for barging point 35 9 31-May-16 A 08-Sep-16 K-DR-PRE-1400 Submit temporary works design and method statement for barging point Set up temporary barging point 21 09-Sep-16 K-DR-PRE-1450 Set up temporary barging point · Operation of the barging point K-DR-PRE-1480 Operation of the barging point 0 06-Oct-16 66 18-Apr-16 A 18-Nov-16 Instrumentation and Monitoring 55 18-Apr-16 A 07-Nov-16 Eastbound Instrumentation and Monitoring 26 29-Apr-16 A 30-Sep-16 Ground Settlement Marker (GSM) Installation of GSM at Zone 2 21-Sep-16 10 18 29-Apr-16 A K-IM-GSM-1100 Installation of GSM at Zone 2 Installation of GSM at Zone 3 K-IM-GSM-1200 Installation of GSM at Zone 3 21 11-May-16 A 24-Sep-16 Installation of GSM at Zone 4 K-IM-GSM-1300 Installation of GSM at Zone 4 26 10-Jun-16 A 30-Sep-16 26 18-Apr-16 A 30-Sep-16 Extensomter (EXT) Installation of EXT at Zone 2 K-IM-EXT-1100 Installation of EXT at Zone 2 26 18-Apr-16 A 30-Sep-16 Installation of EXT at Zone 4 K-IM-EXT-1300 Installation of EXT at Zone 4 15 26 19-May-16 A 30-Sep-16 26 04-Jun-16 A 10 30-Sep-16 Piezometer/Standpipe (PZR) Installation of PZR at Zone 4 K-IM-PZR-1300 Installation of PZR at Zone 4 10 26 04-Jun-16 A 30-Sep-16 10 26-Oct-16 07-Nov-16 Inclinometer (INC) 10 Installation of INC at Zone 3 K-IM-INC-1200 Installation of INC at Zone 3 10 10 26-Oct-16 07-Nov-16 66 19-Jul-16 A Westbound Instrumentation and Monitoring 66 31-Aug-16 18-Nov-16 Extensomter (EXT) Installation of K-IM-EXT-1320 Installation of EXT at Zone 2 15 02-Nov-16 18-Nov-16 Installation of EXF at Zone 3 K-IM-EXT-1330 Installation of EXT at Zone 3 15 31-Aug-16 17-Sep-16 Installation of EXT at Zone 4 K-IM-EXT-1340 Installation of EXT at Zone 4 15 15 15-Oct-16 01-Nov-16 56 19-Jul-16 A Piezometer/Standpipe (PZR) 105 07-Nov-16 Installation of PZR at Zone 2 K-IM-PZR-1320 Installation of PZR at Zone 2 10 27-Oct-16 07-Nov-16 2 Months Delling Deserver





3 MRP Sep 2016 - Nov 2016

Data Date: 31-Aug-16

Run Date: 10-Sep-16

Project ID :09 3MPR Sep-Nov 2016 Layout : KL201403 WP2 3MRP Page 3 of 6

Date	Revision	Checked	Approved
20-Jul-16	WP Rev.2		
31-Aug-16	Sep 16- Nov 16		

KL/2014/03 Kai Tak Development - Stage 3 Infrastructure Works for Developments at the Southern Part of the Former Runway Hyder MEIN-IARDT 九型拓展定 Start K-IM-PZR-1330 Installation of PZR at Zone 3 10 25 05-Aug-16 A 29-Sep-16 Installation of PZR at Zone 4 10 10 19-Jul-16 A 26-Oct-16 K-IM-PZR-1340 Installation of PZR at Zone 4 99 10-May-16 A 29-Dec-16 Section 1A of the Works -Construction of Supporting Underground Structure (Alternative Design) 99 10-May-16 A SUS and Ventilation Adits from CH6+150 to CH6+220 in Zone 1 30 10-May-16 A Fabrication and delivery of ELS strut/waling K-1A-SV1-0500 Fabrication and delivery of ELS strut/waling 30 10-May-16 A 06-Oct-16 Construction of Socketed H-Pile Loading test for socketted H-Piles Loading test for socketted H-Piles 2 09-Aug-16 A 01-Sep-16 40 11-Nov-16 29-Dec-16 K-1A-SV1-3400 Trimming pilchead at cut-off level 98 04-Aug-16 A **Excavation and ELS Construction** Concrete Clearance 13 04-Aug-16 A 14-Sep-16 K-1A-SV1-4950 Concrete Clearance 5 23-Sep-16 Excavation and ELS to +2mPD & Railing Installation 17 03-Sep-16 K-1A-SV1-5050 Excavation and ELS to +2mPD & Railing Installation 17 Excavation and ELS to S1 (CH6+150 to CH6+220) Excavation and ELS to S1 (CH6+150 to CH6+220) 17 19-Sep-16 08-Oct-16 K-1A-SVI-5100 Exeavation and ELS to S2 (CH6+150 to CH6+220) Excavation and ELS to S2 (CH6+150 to CH6+220) 20 20 24-Sep-16 19-Oct-16 K-1A-SV1-5200 Excavation and ELS to \$3 (CH6+150 to CH6 Excavation and ELS to S3 (CH6+150 to CH6+220) 21 21 06-Oct-16 31-Oct-16 K-1A-SV1-5350 Excavation to Formation Level (CH6+18 6 27-Oct-16 02-Nov-16 K-1A-SV1-5400 Excavation to Formation Level (CH6+185 to CH6+220) Excavation and ELS to \$4 (CH6+150 to 15 15 17-Oct-16 02-Nov-16 K-1A-SV1-5450 Excavation and ELS to S4 (CH6+150 to CH6+185) Excavation and ELS to \$5 (CH 9 29-Oct-16 08-Nov-16 K-1A-SV1-5460 Exervation and ELS to S5 (CH6+150 to CH6+185) Excavation to Formation Le 5 05-Nov-16 10-Nov-16 Exequation to Formation Level (CH6+150 to CH6+185) K-1A-SV1-5550 Sheet pile K-1A-SV1-5650 Sheet pile installation for ventilation adit 2 (VA2) construction (CH6+150 to CH6+220) 28 28 20-Oct-16 21-Nov-16 20 11-Nov-16 03-Dec-16 K-1A-SV1-5700 Excavation and ELS to formation -18.0mPD for VA2 construction (CH6+150 to CH6+175) 20 K-1A-SV1-5750 Excavation and ELS to formation -17.2mPD for VA2 construction (CH6+175 to CH6+220) 30 30 22-Nov-16 28-Dec-16 60 10-Aug-16-A 11-Nov-16 SUS and Ventilation Adits from CH6+220 to CH6+291 in Zone 2 18 10-Aug-16 A G.I and Pre-drilling Works Predrilling works (5 nos) after diversion of CLP cable by other Predrilling works (5 nos) after diversion of CLP cable by other 18 10-Aug-16 A 21-Sep-16 K-1A-SV2-3800 Construction of Socketed H-Pile Installation of socketted H-piles HPC40-HPC45 14-Oct-16 K-1A-SV2-3170 Installation of socketted H-piles HPC40-HPC45 20 20 20-Sep-16 Installation of socketted H-piles HPC46-HPC50 Installation of socketted H-piles HPC46-HPC50 14 05-Oct-16 21-Oct-16 K-1A-SV2-3180 Installation of socketted H-piles HPC51-I K-1A-SV2-3190 Installation of socketted H-piles HPC51-HPC55 14 17-Oct-16 01-Nov-16 Installation of socketted I 14 14 27-Oct-16 11-Nov-16 K-1A-SV2-3192 Installation of socketted H-piles HPC51-HPC55 W/B Construction of D-Wall in TTA Stage 1A ♦ Implementation of TTA stage | A 0 K-1A-SV2-4900 Implementation of TTA stage 1A 89 08-Jun-16 A 15-Dec-16 SUS Structure from CH6+291 to 6+467 in Zone 3 E/B Construction of D-Wall 76 08-Jun-16 A 76 08-Jun-16 A 30-Nov-16 Construction of guide wall 65 K-1A-SV3-2000 Construction of D-wall eastbound (CH6+291 to CH6+344) K-1A-SV3-2250 Construction of D-wall eastbound (CH6+291 to CH6+344) 28 10 18-Jul-16 A 10-Sep-16 Construction of D-wall eastbound(CH6+344 to CH6+405) 18 16-Aug-16 A 28 21-Sep-16 K-1A-SV3-2300 Construction of D-wall eastbound(CH6+344 to CH6+405) Construction of D-wall eastbound(CH6+405 to CH6+436) 14 14 22-Sep-16 08-Oct-16 K-1A-SV3-2350 Construction of D-wall eastbound(CH6+405 to CH6+436) Construction of D-wall eastbound(CH6+436 to CH 14 11-Oct-16 26-Oct-16 K-1A-SV3-2360 Construction of D-wall eastbound(CH6+436 to CH6+467) 14 Testing of D-wall (Sonic test and IC) 30 30 27-Oct-16 30-Nov-16 K-1A-SV3-2400 12-Dec-16 Construction of Socketed H-Pile 14 14 08-Nov-16 23-Nov-16 K-1A-SV3-3050 Installation of socketted H-piles HPC56-HPC60 Installation of socketted H-piles HPC74-HPC75 Installation of socketted H-piles HPC74-HPC75 10 27-Sep-16 08-Oct-16 K-1A-SV3-3055 ■ Installation of socketted H-piles HPC76-HPC80 K-1A-SV3-3060 Installation of socketted H-piles HPC76-HPC80 14 11-Oct-16 26-Oct-16 2 Months Balling Progra Milestone Project ID:09 3MPR Sep-Nov 2016





3 MRP Sep 2016 - Nov 2016

Data Date: 31-Aug-16 Run Date: 10-Sep-16

Project ID :09 3MPR Sep-Nov 2016 Layout : KL201403 WP2 3MRP Page 4 of 6

Date	Revision	Checked	Approved
20-Jul-16	WP Rev.2		
31-Aug-16	Sep 16- Nov 16		

Hyder N	EIN-JARDT	KL/2014/03 Kai Tak Development - Stage 3 Inf	rastr	uctu	re Work	s for Dev	elopments at	the Southern Par	t of the	Former Runway	土木工程拓展署 CMI Engineering and Development Department 九世拓星處
tivity ID	Activity Name		Orig	Rem	Start	Finish	gust	September		October	November
	, , , , , , , , , , , , , , , , , , , ,		Orig	Rem Dur	(2 to see		14 21 28	15	25	02 09 16 23	
K-1 A-SV3-3065	Installation of sockette	d H-piles HPC81-HPC85	14	14	22-Oct-16	07-Nov-16					Installation of socketted H-piles l
K-1 A-SV3-3070	Installation of sockette	d H-piles HPC86-HPC90	14	14	03-Nov-16	18-Nov-16		•••			Installation of so
K-1 A-SV3-3075	Installation of sockette	d H-piles HPC91-HPC95	14	14	15-Nov-16	30-Nov-16					
K-1 A-SV3-3080	Installation of sockette	d H-piles HPC96-HPC100	14	14	26-Nov-16	12-Dec-16					
W/B Constructi	ion of D-Wall in TI	'A Stage 1A	73	73	20-Sep-16	15-Dec-16					
K-1 A-SV3-4000		wall for westbound (CH6+405 to CH6+467)	25	25	20-Sep-16	20-Oct-16				Constru	ction of guide wall for westbound (CH6+405 to CH6+
K-1 A-SV3-4005	Construction of guide	wall for westbound (CH6+344 to CH6+405)	25	25	21-Oct-16	18-Nov-16					Construction of
K-1A-SV3-4100	Plant set up for D-wall		5	5	23-Sep-16	28-Sep-16		***************************************	P	ant set up for D-wall	
K-1 A-SV3-4200		westbound (CH6+405 to CH6+467)	32	32	30-Sep-16	08-Nov-16		*******************************	I		Construction of D-wall westbou
K-1A-SV3-4300	Construction of D-wall	westbound (CH6+344 to CH6+405)	32	32	09-Nov-16	15-Dec-16					
DALCO I SOSTOLATON OF THE SOST	from CH6+467 to	6±568 in 7one 4	147	89	17-Jun-16 A	15-Dec-16					
G.I and Pre-dri	The state of the s	07308 III 2011C 4	43	42	30-Jul-16 A	21-Oct-16					
K-1 A-SV4-1200		os) after diversion of CLP cable by other	42	42	30-Jul-16 A	21-Oct-16				Predri	lling works (13 nos) after diversion of CLP cable by ot
K-1A-SV4-1300		s) after road diversion at TTA stage 1A	18	18	HORST HIS TAKE HELD	12-Oct-16				Predrilling works (3	nos) after road diversion at TTA stage 1A
		ay and tolid direction in 111 tonige 111	27	27	15-Oct-16	15-Nov-16					
E/B Construction K-1 A-SV4-2100	Construction of guide	Uaya	25	25		12-Nov-16					Construction of guide wa
K-1A-SV4-2400		eastbound(CH6+550 to CH6+560)	14	-	31-Oct-16	15-Nov-16					Construction of D-w:
		castoonia(Crio+550 to Crio+500)	142		17-Jun-16 A	09-Dec-16					
K-1A-SV4-3000	f Socketed H-Pile	ed H-piles(CH6+467 to CH6+500)	32		17-Jun-16 A			 Installation of socketted H-p 	iles(CH6+46	to CH6+500)	
K-1A-SV4-3000 K-1A-SV4-3200		rd H-piles(CH6+500 to CH6+520)	56	- 0	11-Jul-16 A	26-Sep-16				llation of socketted H-piles(CH6+500 to	CH6+520)
			14		24-Nov-16	09-Dec-16					
K-1A-SV4-7610	page 1997 to 19 hour or a fact the 1997 to 19	rd H-piles(CH6+520 to CH6+530)	73		20-Sep-16	15-Dec-16					
		Vall in TTA Stage 1A		35	TO STORY OF THE PARTY OF	15-Dec-16				<u> </u>	
K-1 A-SV4-4000	Construction of guide		35	33		22-Sep-16			Implement	intion of TTA stage 1 A	
K-1A-SV4-4100	Implementation of TTA		-			01-Dec-16					
K-1 A-SV4-4300		westbound (CH6+550 to CH6+560)	14	14	1997-2006-1999	200000000000000000000000000000000000000					
		n of Radar Tower and Guard House	80		05-Aug-16 A						
Demolition of I			80		05-Aug-16 A			Demolition and remova	Lof 13/Fto P	dot	
K-02-DRT-1400	Demolition and remov	V 1000 101 100 100 100 100 100 100 100 1	40		05-Aug-16 A			Demontion and temova		Demolition and removal of 12/F	
K-02-DRT-1500	Demolition and remov	AND A SECTION AND ADDRESS OF THE ADD	20	20		29-Sep-16				Demontion and removal of 127F	Demolition and removal of 11/F
K-02-DRT-1510	Demolition and remov	al of L1/F	20	20	30-Sep-16	25-Oct-16					Demolition and removal of 1177
K-02-DRT-1520	Demolition and remov	al of 10/F	14	14	100001000000000000000000000000000000000	10-Nov-16					Demontion and temoval of t
K-02-DRT-1530	Demolition and remov		14	14		26-Nov-16					Del
K-02-DRT-1600	Demolition and remov	nl of 8/F	12	12	28-Nov-16	10-Dec-16			*************	ļ	
Section 3 of the	Works- Construc	tion of District Cooling System (Subject to Excision)	780		02-Jun-16 A	07-Sep-18					
Preparation W	orks		780	738	02-Jun-16 A	07-Sep-18		*******************************			
K-03-DCS-0800	Perpare and submit set	ting out and profile of the DCS pipeline	30	12	02-Jun-16 A	11-Sep-16		Perpare and s	ubmit setting	out and profile of the DCS pipeline	
K-03-DCS-0950	Manufacturing & deli	very of DCS pipe	720	720	18-Sep-16	07-Sep-18					
Construction o	of District Cooling	System	68	68	24-Sep-16	14-Dec-16					
Construction o	f DCS Works at Zo	ne 1	68	68	24-Sep-16	14-Dec-16					
K-03-DCS-1050	Construction of DSC	Washout Pit (CHR5-000)	30	30	24-Sep-16	31-Oct-16					Construction of DSC Washout Pit (CHR5-00
K-03-DCS-1100	Installation of sheetpi	le	10	10	01-Nov-16	11-Nov-16		•••••			Installation of sheetpile
K-03-DCS-1150	Excavation and ELS w	vorks	14	14	12-Nov-16	28-Nov-16					
K-03-DCS-1200	Laying chilled water p	ipes from CHR5-000 to CHR5-024	14	14	29-Nov-16	14-Dec-16		•••••	************		
Section 4B of th		netion of Subway B (Subject to Excision)	69	53	12-Aug-16 A	03-Nov-16					
							1				
	各檔工程有限責 OAD AND BRIDGE CORF				Sep 2		lov 2016 un Date: 10-Sep-16	Project ID :09 Layout : KL20 Page 5 of 6		ARP Date	3 Months Rolling Programme Revision Checked Approved P Rev.2 pp 16- Nov 16

Hyder	7 LIN FAUE	KL/2014/03 Kai Tak Developme	velopment - Stage 3 Infrastructure Works for Developments at the Southern Part of the Former Runway										土木工程拓展署 CIVII Engineering and Development Department 九章拓星星 Kowison Development Office							
ctivity ID	Activity Name		Orig		lem Start	Finish 31	gust			September		October			November					
divity is	Accord Name		Dur	Dur			4	21	28 04	1 11	1 18	1 25	1 02	1 09	16	23	30	06	13	20 27
Bay 1 & 2		SHAPPING TO BE SHOWN	69	53	12-Aug-16 A	03-Nov-16	14		20 04	1,1	1 10	2.5	1	05	10	20	- 00		19	
K-4B-BAY-2200	Construction of base slab at Bay 1		12	0	12-Aug-16 A	31-Aug-16 A			Construction	on of base sl										
K-4B-BAY-2250	Construction of wall and top slab	at Bay I	16	17	19-Aug-16 A	20-Sep-16			Construction of wall and top slab at Bay l											
K-4B-BAY-2260	Rebar fixing works of wall and top	slab at Bay I	3	3	21-Sep-16	23-Sep-16			Rebar fixing works of wall and top slab at Bay I											
K-4B-BAY-2300	Construction of base slab at Bay 2		12	0	12-Aug-16 A	31-Aug-16 A	i.		Constructi	on of base sl						,				**********
K-4B-BAY-2350	Rebar fixing works of wall and top	slab at Bay 2	16	17	22-Aug-16 A	20-Sep-16							works of wa	000000000000000000000000000000000000000		y 2				
K-4B-BAY-2360	Concreting of wall and top slab at	Bay 2	3	3	21-Sep-16	23-Sep-16							ing of wall a							
K-4B-BAY-2400	Laying waterproofing and protecti	ve screeding (Bay 1 to Bay 2)	5	5	24-Sep-16	29-Sep-16							Laying wat	erproofing		ective screedi	and the same	and the same		
K-4B-BAY-2450	Backfilling (Bay I and Bay 2) to h	alf wall level	14	14	30-Sep-16	18-Oct-16										Backfilling (B	Mark Control of the C	que veneral de la		
K-4B-BAY-2460	Backfilling (Bay 1 and Bay 2) to to	op slab level	14	14	19-Oct-16	03-Nov-16												Backfilling (Bay I and	Bay 2) to top s
Section 7 of the	e Works-Preservation and I	Protection of Existing Trees	1200	1008	04-Jan-16 A	04-Jun-19														
K-07-001-1000	Section 7 of the Works-Preservation	n and Protection of Existing Trees	1200	1008	04-Jan-16 A	04-Jun-19				- unique			:							





Proj	ect ID:09 3MPR Sep-Nov 2016
Lay	out: KL201403 WP2 3MRP
Pag	e 6 of 6

Date	Revision	Checked	Approved
20-Jul-16	WP Rev.2		
31-Aug-16	Sep 16- Nov 16		

Room 723 & 725, 7/F, Block B, Profit Industrial Building, 1-15 Kwai Fung Crescent, Kwai Fong, Hong Kong.. : (852)-24508238 : (852)-24508032 : mcl@fugro.com.hk Tel Email



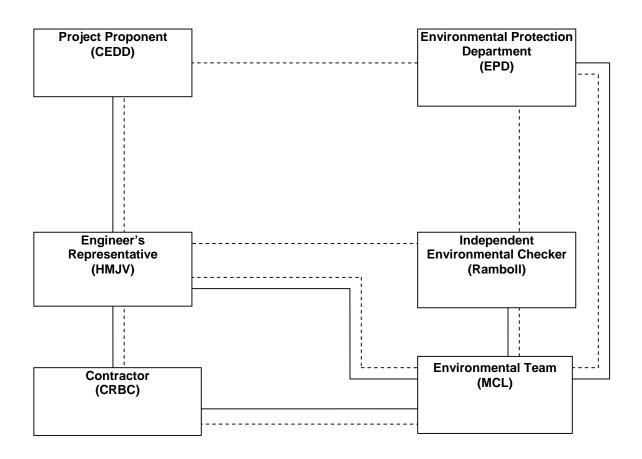
Appendix B


Project Organization Chart

Room 723 & 725, 7/F, Block B, Profit Industrial Building

Profit Industrial Building, Tel : (852)-24508238 1-15 Kwai Fung Crescent, Kwai Fong, Fax : (852)-24508032 Hong Kong.. Email : mcl@fugro.com.hk







Room 723 & 725, 7/F, Block B,

Profit Industrial Building, 1-15 Kwai Fung Crescent, Kwai Fong, Hong Kong.. : (852)-24508238 : (852)-24508032 Tel Fax Email : mcl@fugro.com.hk



Appendix C

Action and Limit Levels for Air Quality and Noise

Room 723 & 725, 7/F, Block B, Profit Industrial Building,

Tel : (852)-24508238 1-15 Kwai Fung Crescent, Kwai Fong, Fax : (852)-24508032 Hong Kong.. Email : mcl@fugro.com.hk



Action and Limit Levels for 24-hr TSP and 1-hr TSP

Parameter	Monitoring Station	Action Level (μg/m³)	Limit Level (µg/ m³)		
24 br TCD	KTD1a	177			
24-hr TSP (µg/m³)	KTD2a	157	260		
(μg/π)	KER1a	172			
*4 b = TCD	KTD1a	285			
*1-hr TSP	KTD2a	279	500		
(µg/m³)	KER1a	295			

Note:

Action and Limit Levels for Construction Noise, Leq (30min), dB(A)

Time Period	ime Period Location		Limit
0700-1900 hrs on normal weekdays	KTD1a KTD2a KER1a	When one documented complaint is received	75 dB(A)

¹⁻hr TSP monitoring should be required in case of complaints.

Room 723 & 725, 7/F, Block B, Profit Industrial Building, 1-15 Kwai Fung Crescent, Kwai Fong, Hong Kong.. : (852)-24508238 : (852)-24508032 Fax Email: mcl@fugro.com.hk



Appendix D

Calibration Certificates of Monitoring Equipment



TISCH ENVIRONMENTAL, INC.
145 SOUTH MIAMI AVE
VILLAGE OF CLEVES, OH
45002
513.467.9000
877.263.7610 TOLL FREE
513.467.9009 FAX

ORIFICE TRANSFER STANDARD CERTIFICATION WORKSHEET TE-5025A

Date - Ja Operator		Rootsmeter Orifice I.I	- /	438320 2456	Ta (K) - Pa (mm) -	292 748.03
PLATE OR Run #	VOLUME START (m3) NA NA	VOLUME STOP (m3) NA	DIFF VOLUME (m3) 1.00 1.00	DIFF TIME (min) 1.4420 1.0220	METER DIFF Hg (mm) 3.2 6.4	ORFICE DIFF H2O (in.) 2.00 4.00
3 4 5	NA NA NA	NA NA NA	1.00 1.00 1.00	0.9130 0.8670 0.7170	7.9 8.8 12.7	5.00 5.50 8.00

DATA TABULATION

(x axis) Ostd	(y axis)		Va	(x axis) Qa	(y axis)
0.6936 0.9745 1.0885 1.1449 1.3771	1.4174 2.0045 2.2411 2.3504 2.8347		0.9957 0.9915 0.9893 0.9882 0.9830	0.6905 0.9701 1.0836 1.1398 1.3710	0.8836 1.2496 1.3971 1.4653 1.7672
pe (m) = (b) = ent (r) =	2.07173 -0.01761 0.99996) O N	intercep coeffici	t (b) = ent (r) =	1.29728 -0.01098 0.99996
	Qstd 0.6936 0.9745 1.0885 1.1449 1.3771 De (m) = (b) = ent (r) =	Qstd 0.6936	Qstd 0.6936	Qstd Va 0.6936 1.4174 0.9957 0.9745 2.0045 0.9915 1.0885 2.2411 0.9893 1.1449 2.3504 0.9882 1.3771 2.8347 0.9830 De (m) = 2.07173 Qa slop interceptoent (r) = 0.99996	Qstd 0.6936 0.9745 1.0885 2.2411 0.9893 1.0836 1.1449 2.3504 0.9882 1.3771 2.8347 Qa 0.9957 0.6905 0.9915 0.9701 0.9893 1.0836 0.9882 1.1398 0.9830 1.3710 Qa slope (m) = 2.07173 che (m) = 2.07173 che (m) = 0.99996 Qa slope (m) = coefficient (r) = coefficient

CALCULATIONS

Vstd = Diff. Vol[(Pa-Diff. Hg)/760](298/Ta)
Qstd = Vstd/Time

Va = Diff Vol [(Pa-Diff Hg)/Pa]
Qa = Va/Time

For subsequent flow rate calculations:

Qstd = $1/m\{[SQRT(H2O(Pa/760)(298/Ta))] - b\}$ Qa = $1/m\{[SQRT H2O(Ta/Pa)] - b\}$

Room 723 & 725, 7/F, Block B,

Profit Industrial Building, 1-15 Kwai Fung Crescent, Kwai Fong,

Hong Kong.

Tel Fax Email

: (852)-24508238 : (852)-24508032 : mcl@fugro.com.hk



TSP SAMPLER CALIBRATION CALCULATION SPREADSHEET

Project: Environmantal Monitoring Works For Contract No. KLN/2015/07

Location: KTD1a

Brand: Model:

Tisch TE-5170

S/N:

Date of Calibration: 15-Jul-16

Next Calibration Date: 14-Oct-16

Technician: Jimmy Lui

CONDITIONS

3478

Sea Level Pressure (hPa):

1000.7

Corrected Pressure (mm Hg):

751

Temperature (°C):

30

Temperature (K):

303

CALIBRATION ORIFICE

Make:

Tisch

Qstd Slope:

2.07173

Model:

TE-5025A 14-Jan-16 **Qstd Intercept:**

-0.01761

Calibration Date:

Expiry Date:

14-Jan-17

S/N:

2456

CALIBRATIONS

Dista Na	H2O (L)	H2O (R)	H2O	Qstd	Ī	IC		LINEAR	
Plate No.	(in)	(in)	(in)	(m³/min)	(chart)	(corrected)	R	EGRESSION	
18	8.00	-3.70	11.700	1.636	63.00	62.11	Slope =	33.8847	
13	7.00	-2.60	9.600	1.483	57.00	56.19	Intercept =	6.4726	
10	6.00	-1.20	7.200	1.285	51.00	50.28	Corr. coeff.:	0.9995	
7	4.50	-0.30	4.800	1.051	43.00	42.39			
5	3.30	0.50	2.800	0.805	34.00	33.52			

Calculations:

Qstd = 1/m[Sqrt(H2O(Pa/Pstd)(Tstd/Ta))-b]

IC = I[Sqrt(Pa/Pstd)(Tstd/Ta)]

Qstd = standard flow rate

IC = corrected chart response

I = actual chart response

m = calibrator Qstd slope

b = calibrator Qstd intercept

Ta = actual temperature during calibration (deg K)

Pa = actual pressure during calibration (mm Hg)

Tstd = 298 deg K

Pstd = 760 mm Hg

For subsequent calculation of sampler flow:

1/m((I)[Sqrt(298/Tav)(Pav/760)]-b)

m = sampler slope

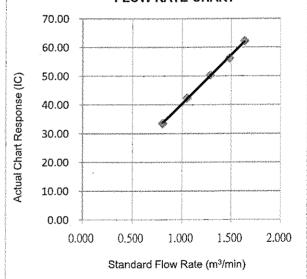
b = sampler intercept

I = chart response

Tav = daily average temperature

Pav = daily average pressure

FLOW RATE CHART





Report Date: 15th July,2016

Project Consultant

Room 723 & 725, 7/F, Block B,

Profit Industrial Building, 1-15 Kwai Fung Crescent, Kwai Fong,

Hong Kong.

Tel Fax

: (852)-24508238 : (852)-24508032 Email : mcl@fugro.com.hk



TSP SAMPLER CALIBRATION CALCULATION SPREADSHEET

Project: Environmantal Monitoring Works For Contract No. KLN/2015/07

Date of Calibration: 15-Jul-16 Next Calibration Date: 14-Oct-16

Technician: Jimmy Lui

Location: KTD2a Brand:

Tisch

Model:

TE-5170

S/N:

3838

CONDITIONS

Sea Level Pressure (hPa):

1000.7

Corrected Pressure (mm Hg):

751

Temperature (°C):

30

Temperature (K):

303

CALIBRATION ORIFICE

Make:

Tisch

Qstd Slope:

2.07173

Model:

TE-5025A

Ostd Intercept:

-0.01761

Calibration Date:

14-Jan-16

Expiry Date:

14-Jan-17

S/N:

2456

CALIBRATIONS									
	H2O (L)	H2O (R)	H2O	Qstd	I	IC		LINEAR	
Plate No.	(in)	(in)	(in)	(m³/min)	(chart)	(corrected)	R	EGRESSION	
18	6.30	-3.00	9.300	1.460	54.00	53.23	Slope =	34.5994	
13	5.80	-2.80	8.600	1.404	51.00	50.28	Intercept =	2.2156	
10	4.30	-1.80	6.100	1.184	44.00	43.38	Corr. coeff.:	0.9984	
7	3.80	0.30	3.500	0.899	33.00	32.53			
5	3.10	0.70	2.400	0.746	29.00	28.59			

Calculations:

Qstd = 1/m[Sqrt(H2O(Pa/Pstd)(Tstd/Ta))-b]

IC = I[Sqrt(Pa/Pstd)(Tstd/Ta)]

Ostd = standard flow rate

IC = corrected chart response

I = actual chart response

m = calibrator Qstd slope

b = calibrator Qstd intercept

Ta = actual temperature during calibration (deg K)

Pa = actual pressure during calibration (mm Hg)

Tstd = 298 deg K

Pstd = 760 mm Hg

For subsequent calculation of sampler flow:

1/m((I)[Sqrt(298/Tav)(Pav/760)]-b)

m = sampler slope

b = sampler intercept

I = chart response

Tav = daily average temperature

Pav = daily average pressure

FLOW RATE CHART 60.00 50.00 Actual Chart Response (IC) 40.00 30.00 20.00 10.00 0.00 2.000 1.500 0.500 1.000 0.000 Standard Flow Rate (m³/min)



CHOI KAM HO Project Consultant Report Date: 15th July, 2016

Room 723 & 725, 7/F, Block B,

Profit Industrial Building, 1-15 Kwai Fung Crescent, Kwai Fong,

Hona Kona.

: (852)-24508238 Tel : (852)-24508032 Fax : mcl@fugro.com.hk Email



TSP SAMPLER CALIBRATION CALCULATION SPREADSHEET

Project: Environmantal Monitoring Works For Contract No. KLN/2015/07

Date of Calibration: 15-Jul-16

Location: KER1a

Next Calibration Date: 14-Oct-16

Brand:

Tisch

Technician: Jimmy Lui

Model:

TE-5170

3482

CONDITIONS

Sea Level Pressure (hPa):

1000.7

Corrected Pressure (mm Hg):

751

Temperature (°C):

30

Temperature (K):

303

CALIBRATION ORIFICE

Make:

Tisch

S/N:

Qstd Slope:

2.07173

Model:

TE-5025A

Qstd Intercept:

-0.01761

Calibration Date:

14-Jan-16

Expiry Date:

14-Jan-17

S/N:

2456 CALIBRATIONS

l	CALIDICATIONS								
DI-1- N-	H2O (L)	H2O (R)	H2O	Qstd	1	IC	LINEAR		
Plate No.	(in)	(in)	(in)	(m³/min)	(chart)	(corrected)	REGRESSION		
18	10.00	2.50	7.500	1.312	59.00	58.16	Slope = 33.6133		
13	9.70	2.80	6.900	1.258	57.00	56.19	Intercept = 13.9943		
10	8.70	4.00	4.700	1.040	50.00	49.29	Corr. coeff. 0.9993		
7	7.80	5.00	2.800	0.805	41.00	40.42			
5	7.20	5.80	1.400	0.572	34.00	33.52			

Calculations:

Qstd = 1/m[Sqrt(H2O(Pa/Pstd)(Tstd/Ta))-b]

IC = I[Sqrt(Pa/Pstd)(Tstd/Ta)]

Qstd = standard flow rate

IC = corrected chart response

I = actual chart response

m = calibrator Qstd slope

b = calibrator Qstd intercept

Ta = actual temperature during calibration (deg K)

Pa = actual pressure during calibration (mm Hg)

Tstd = 298 deg K

Pstd = 760 mm Hg

For subsequent calculation of sampler flow:

1/m((I)[Sqrt(298/Tav)(Pav/760)]-b)

m = sampler slope

b = sampler intercept

I = chart response

Tav = daily average temperature

Pav = daily average pressure

FLOW RATE CHART 70.00 60.00 50.00 Actual Chart Response (IC) 40.00 30.00 20.00 10.00 0.00 0.000 0.500 1.000 1.500 Standard Flow Rate (m3/min)



Report Date: 15th July,2016

CHOI KAM HO Project Consultant

FUGRO TECHNICAL SERVICES LIMITED

Fugro Development Centre, 5 Lok Yi Street, Tai Lam, Tuen Mun, N.T., Hong Kong.

· ±852 2450 8233 Fax : +852 2450 6138 E-mail: matlab@fugro.com.hk Website: www.materialab.com.hk



Report no.: 940891CA160442(1)

Page 1 of 1

CALIBRATION CERTIFICATE OF SOUND CALIBRATOR

Client: Fugro Technical Services Ltd.

Project: Calibration Services

Client Supplied Information

Details of Unit Under Test, UUT

Description

Sound Calibrator

Manufacturer

Casella (Model no. CEL-120/1)

Serial No.

5230742

Next Calibration Date

02-Mar-2017

Specification Limit

+0.5dB

Laboratory Information

Description

Reference Sound Level Meter

Equipment ID.

R-119-1

Date of Calibration:

03-Mar-2016

Ambient Temperature: 21

°C

Calibration Location :

Calibration Laboratory of MateriaLab

Method Used

By direct comparison

Calibration Results:

Parameters (Setting of UUT)	Mean Value (error of measurement)	Specification Limit(dB)
94dB	-0.1 dB	±0.5dB
114dB	-0.3 dB	10.005

Remarks:

- 1. The equipment used in this calibration is traceable to recognized National Standards.
- 2. The mean value is the average of four measurements.
- 3. The equipment does comply with specification limit.

Date: 43. Dolb Certified by

07 MAR 2016

Kwok Chi Wa (Assistant Manager)

** End of Report **

FUGRO TECHNICAL SERVICES LIMITED

Fugro Development Centre. 5 Lok Yi Street, Tai Lam, Tuen Mun, N.T., Hong Kong.

: +852 2450 8233 Fax : +852 2450 6138 E-mail: matlab@fugro.com Website: www.materialab.com



Report no.: 161966CA160797

Page 1 of 1

CALIBRATION CERTIFICATE OF SOUND CALIBRATOR

Client: MateriaLab Consultants Ltd.

Address: Room 723 & 725, 7F., Block B Profit Industrial Building, 1-15 Kwai Fung Crescent, Kwai Chung, N.T.

Project: Calibration Services

Client Supplied Information

Details of Unit Under Test, UUT

Description

Sound Calibrator

Manufacturer

Casella (Model no. CEL-120/1)

Serial No.

5230736

Next Calibration Date

20-Apr-2017

Specification Limit

±0.5dB

Laboratory Information

Description

Reference Sound Level Meter

Equipment ID. :

R-119-1

Date of Calibration:

21-Apr-2016

Ambient Temperature: 21

°C

Calibration Location:

Calibration Laboratory of MateriaLab

Method Used

By direct comparison

Calibration Results:

Parameters (Setting of UUT)	Mean of Measured value	Specification Limit(dB)
94dB	93.9 dB	±0.5dB
114dB	114.1 dB	±0.3dB

Remarks:

- 1. The equipment used in this calibration is traceable to recognized National Standards.
- 2. The mean value is the average of four measurements.
- 3. The equipment does comply with specification limit.

Checked by

Date: 7 6-72-16 Certified by

Date:

2 2 APR 2016

CA-R-297 (22/07/2009)

Kwok Chi Wa (Assistant Manager)

** End of Report **



Certificate of Conformance and Calibration for

CEL-120 Acoustic Calibrator

Applicable Standards :-IEC 60942: 2003 & ANSI S1.40: 2006

CEL-120/1 Class 1

CEL-120/2 Class 2

Serial No: 4358251

Firmware: 03

Temperature: 22.0 °C Pressure: 999.5 mb %RH 55.0

Frequency = 1.00 kHz \pm 2Hz T.H.D. = $< 1\%$	Calibration Level
SPL @ 114.0dB Setting	113.99 dB
SPL @ 94.0dB Setting	93-92 dB/N.A

Engineer: - W- Durces Date: 12 MAY 2016

Company test equipment and acoustic working standards, used for conformance testing, are subject to periodic calibration, traceable to UK national standards, in accordance with the company's ISO9001 Quality System.

DECLARATION OF CONFORMITY

This certificate confirms that the instrument specified above has been produced and tested to comply with the manufacturer's published specifications and the relevant European Community CE directives.

Casella CEL (U.K.),
Regent House, Wolseley Road, Kempston, Bedford. MK42 7JY
Phone: +44 (0) 1234 844100 Fax: +44 (0) 1234 841490
E-mail: info@casellace.om
Web: www.casellameasurement.com

198032A-01



Certificate of Conformity and Calibration

Instrument Model:- CEL-633A

Serial Number 3756127 Firmware revision V129-09

 Microphone Type: CEL-251
 Preamplifier Type: CEL-495

 Serial Number
 1231
 Serial Number
 003036

Instrument Class/Type:- 1

Applicable standards:-

IEC 61672: 2002 / EN 60651 (Electroacoustics - Sound Level Meters)
IEC 60651 1979 (Sound Level Meters), ANSI S1.4: 1983 (Specifications For Sound Level Meters)

Note:- The test sequences performed in this report are in accordance with the current Sound level meter Standard - IEC61672. The combination of tests performed are considered to confirm the products electro-acoustic performance to all applicable standards including superceeded Sound Level Meter Standards - IEC60651 and IEC60804.

Test Conditions:- 25 °C Test Engineer:- Millie Duncan February 2, 2016

1010 mBar



This test certificate confirms that the instrument specified above has been successfully tested to comply with the manufacturer's published specifications. Tests are performed using equipment traceable to national standards in accordance with Casella's ISO 9001:2008 quality procedures. This product is certified as being compliant to the requirements of the CE Directive.

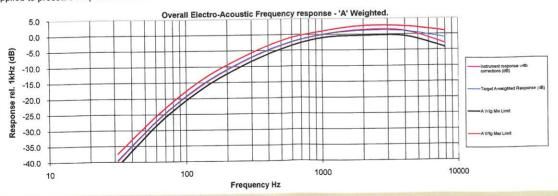
Test Summary:-

All Tests Pass Self Generated Noise Test All Tests Pass Electrical Signal Test Of Frequency Weightings All Tests Pass Frequency & Time Weightings At 1 kHz **All Tests Pass** Level Linearity On The Reference Level Range **All Tests Pass** Toneburst Response Test **All Tests Pass** C-peak Sound Levels **All Tests Pass** Overload Indication **All Tests Pass** Acoustic Tests

Combined Electro-Acoustic Frequency Response - A Weighted

Combined Electro-Acoustic Frequency Response - A Weighted (IEC 61672-3:2006)

The following A-Weighted frequency response graph shows this instruments overall frequency response based upon the application of multi-frequency pressure field calibrations. The microphones Pressure to Free field correction coefficients are applied to pressure response. Reference level taken at 1kHz.



Casella CEL Regen House, Wolseley Road, Kempston, Bedford MK42 7JY

Phone: +44(0) 1234 844100 Fax: +44(0) 1234 841490

E-mail: info@casellameasurement.com Web: www.casellameasurement.com Casella CEL. Inc. a subsidiary of IDEAL Industries, Inc. 415 Lawrence Bell Drive

415 Lawrence Bell Drive Unit 4 Buffalo, NY 14221

Toll Free. (800) 366-2966

Tel: (603) 672-0031 Fax: (603) 672-8053

E-mail: info@casellausa.com Web: www.casellausa.com



Certificate of Conformity and Calibration

Instrument Model:-

CEL-633A

Serial Number Firmware revision 3756084 V129-09

Microphone Type:-Serial Number

CEL-251

1257

Preamplifier Type:-Serial Number

CFI -495 003538

Instrument Class/Type:-

1

Applicable standards:-

IEC 61672: 2002 / EN 60651 (Electroacoustics - Sound Level Meters)

IEC 60651 1979 (Sound Level Meters), ANSI S1.4: 1983 (Specifications For Sound Level Meters)

Note:- The test sequences performed in this report are in accordance with the current Sound level meter Standard - IEC61672. The combination of tests performed are considered to confirm the products electro-acoustic performance to all applicable standards including superceeded Sound Level Meter Standards - IEC60651 and IEC60804.

Test Conditions:-

25 °C 52 %RH

Test Engineer:-Date of Issue:-

Millie Duncan

1010 mBar

February 2, 2016

Declaration of conformity:-

This test certificate confirms that the instrument specified above has been successfully tested to comply with the manufacturer's published specifications. Tests are performed using equipment traceable to national standards in accordance with Casella's ISO 9001:2008 quality procedures. This product is certified as being compliant to the requirements of the CE Directive.

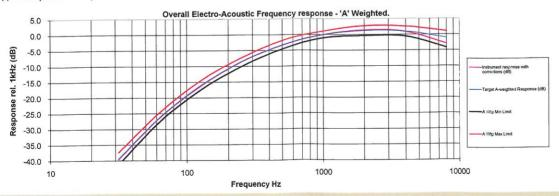
Test Summary:-

All Tests Pass Self Generated Noise Test All Tests Pass Electrical Signal Test Of Frequency Weightings All Tests Pass Frequency & Time Weightings At 1 kHz **All Tests Pass** Level Linearity On The Reference Level Range All Tests Pass Toneburst Response Test **All Tests Pass** C-peak Sound Levels **All Tests Pass** Overload Indication All Tests Pass Acoustic Tests

Combined Electro-Acoustic Frequency Response - A Weighted

Combined Electro-Acoustic Frequency Response - A Weighted (IEC 61672-3:2006)

The following A-Weighted frequency response graph shows this instruments overall frequency response based upon the application of multi-frequency pressure field calibrations. The microphones Pressure to Free field correction coefficients are applied to pressure response. Reference level taken at 1kHz.



Casella CEL Regen House, Wolseley Road, Kempston, Bedford MK42 7JY

Phone: +44(0) 1234 844100

Fax: +44(0) 1234 841490 E-mail: info@casellameasurement.com www.casellameasurement.com

Casella CEL. Inc. a subsidiary of IDEAL Industries, Inc.

415 Lawrence Bell Drive

Buffaln NY 14221

Toll Free. (800) 366-2966 Tel: (603) 672-0031 Fax: (603) 672-8053

E-mail: info@casellausa.com www.casellausa.com

FUGRO TECHNICAL SERVICES LIMITED

Fugro Development Centre, 5 Lok Yi Street, Tai Lam, Tuen Mun, N.T., Hong Kong. Tel : +852 2450 8233
Fax : +852 2450 6138
E-mail : matlab@fugro.com.hk
Website : www.materialab.com.hk



Report no.: 940891CA152019(1)

Page 1 of 1

CALIBRATION CERTIFICATE OF SOUND LEVEL METER

Client: Fugro Technical Services Ltd.

Project: Calibration Services

Client Supplied Information

Details of Unit Under Test, UUT

Description

: Sound Level Meter

Manufacturer

Casella (Model no. CEL-63X(meter), CEL-251(microphone), CEL-495(Preamplifier))

Serial No.

3321823 (meter), 2058 (microphone), 001598 (Preamplifier))

Next Calibration Date :

14-Oct-2016

Specification Limit

EN 60651: 1994 Type 1

Laboratory Information

Description

B & K Acoustic Multifunction Calibrator 4226 (Traditional free field setting)

Equipment ID. :

R-108-1

Date of Calibration :

15-Oct-2015

Ambient Temperature :

o °C

Calibration Location:

Calibration Laboratory of MateriaLab

Method Used

By direct comparison

Calibration Results:

Parame	ters	Mean Value (dB)	Specification Limit(dB)				
	4000Hz	0.6	2.0	to	0.0		
	2000Hz	1.1	2.2	to	0.2		
A	1000Hz	0.0	1.0	to	-1.0		
A-weighing frequency	500Hz	-3.2	-2.2	to	-4.2		
response	250Hz	-8.6	-7.6	to	-9.6		
	125Hz	-16.0	-15.1	to	-17.1		
	63Hz	-26.0	-24.7	to	-27.7		
	31.5Hz	-38.9	-37.9	to	-40.9		
Differential level	94dB-104dB	0.0		± 0.4			
linearity	104dB-114dB	0.1	± 0.4				

Remarks:

- 1. The equipment used in this calibration is traceable to recognized National Standards.
- 2. The mean value is the average of four measurements.
- 3. For calibration: Reference SPL are 94, 104 & 114dB, range setting is 20-140dB & time weighing is fast
- 4. The equipment does comply with EN 60651: 1994 Type 1 sound level meter for the above measurement.

Checked by : _____

Date

Certified by:

ngineer)

Date: 15 0 (t., 201)

** End of Report **

FUGRO TECHNICAL SERVICES LIMITED

Fugro Development Centre, 5 Lok Yi Street, Tai Lam, Tuen Mun, N.T., Hong Kong.

Tel : +852 2450 8233 Fax : +852 2450 6138 E-mail: matlab@fugro.com Website: www.materialab.com



Report No.: 161966CA161195

Page 1 of 1

CALIBRATION CERTIFICATE OF ANEMOMETER

Client Supplied Information

Client: Materialab Consultants Ltd.

Room 723 & 725, 7/F., Block B Profit Industrial Building, 1-15 Kwai Fung Crescent, Kwai Chung, N.T. Address:

Project: Calibration Services

Details of Unit Under Test, UUT

Description

Anemometer

Manufacturer:

Smart Sensor

Model No.

AR816+

Equipment ID.:

MC-A-001

Next Calibration Date:

05-Jun-2017

Laboratory Information

Details of Reference Equipment -

Description

Reference Anemometer

Equipment ID.:

R-101-4

Date of Calibration

06-Jun-2016

Ambient Temperature

21 °C

Calibration Location :

Calibration Laboratory of MateriaLab

Method Used: By direct Comparison

Calibration Results:

Reference Reading	UUT Reading	Error
(m/s)	(m/s)	(m/s)
0.00	0.0	0.00
0.99	1.0	+0.01
2.02	2.0	-0.02
5.00	5.0	0.00
9.98	9.9	-0.08

Remarks:

1. The equipment being used in this calibration is traceable to recognized National Standards.

CA-R-297 (22/07/2009)

Date: 7-6-2016 Certified by: _____ Chan Chun Wai (Manager)

** End of Report **

Room 723 & 725, 7/F, Block B, Profit Industrial Building, 1-15 Kwai Fung Crescent, Kwai Fong, Hong Kong.. : (852)-24508238 : (852)-24508032 Fax Email : mcl@fugro.com.hk



Appendix E

Environmental Monitoring Schedule

Room 723 & 725, 7/F, Block B,

Profit Industrial Building, 1-15 Kwai Fung Crescent, Kwai Fong,

: (852)-24508238 Fax : (852)-24508032 Hong Kong. Email : mcl@fugro.com.hk



Project: KL/2014/03 - Kai Tak Development - Stage 3 Infrastructure Works for Developments at the **Southern Part of the Former Runway**

Impact Monitoring Schedule (September 2016)

Sun	Mon	Tue	Wed	Thur	Fri	Sat
				1 September 2016	2 TSP Monitoring Noise Monitoring	3
4	5	6	7	8 TSP Monitoring Noise Monitoring	9	10
11	12	13	14 TSP Monitoring Noise Monitoring	15	16	17
18	19	20 TSP Monitoring Noise Monitoring	21	22	23	24
25	26 TSP Monitoring Noise Monitoring	27	28	29	30 TSP Monitoring Noise Monitoring	

- 1. Monitoring Locations KTD1a: Centre of Excellence in Paediatric (Children's Hospital), KTD2a: G/IC Zone next to Kwun Tong Bypass (Future at Site 3C1), KER1a: Site Boundary at Cheung Yip Street
- 2. TSP Monitoring: 24-hours TSP Monitoring per 6 days, and 3 x 1-hour TSP Monitoring per 6 days (as required in case of complaints)
- 3. Noise Monitoring: Leg (30 min) between 0700 and 1900 hours.

Room 723 & 725, 7/F, Block B,

Profit Industrial Building, 1-15 Kwai Fung Crescent, Kwai Fong, Hong Kong.

Tel : (852)-24508238 Fax : (852)-24508032 Email : mcl@fugro.com.hk



Project: KL/2014/03 - Kai Tak Development – Stage 3 Infrastructure Works for Developments at the Southern Part of the Former Runway

Impact Monitoring Schedule (October 2016)

Sun	Mon	Tue	Wed	Thur	Fri	Sat
						1 October 2016
2	3	4	5	6 TSP Monitoring Noise Monitoring	7	8
9	10	11	12 TSP Monitoring Noise Monitoring	13	14	15
16	17	18 TSP Monitoring Noise Monitoring	19	20	21	22
23	24 TSP Monitoring Noise Monitoring	25	26	27	28	29 TSP Monitoring Noise Monitoring
30	31					

- 1. Actual monitoring may be subjected to change due to any safety concern or adverse weather condition
- 2. Monitoring Locations KTD1a: Centre of Excellence in Paediatric (Children's Hospital), KTD2a: G/IC Zone next to Kwun Tong Bypass (Future at Site 3C1), KER1a: Site Boundary at Cheung Yip Street
- 3. TSP Monitoring: 24-hours TSP Monitoring per 6 days, and 3 x 1-hour TSP Monitoring per 6 days (as required in case of complaints)
- 4. Noise Monitoring: Leq (30 min) between 0700 and 1900 hours.

Room 723 & 725, 7/F, Block B,

Profit Industrial Building, 1-15 Kwai Fung Crescent, Kwai Fong,

: (852)-24508238 : (852)-24508032 Fax Hong Kong. Email: mcl@fugro.com.hk



Project: KL/2014/03 - Kai Tak Development - Stage 3 Infrastructure Works for Developments at the **Southern Part of the Former Runway**

Impact Monitoring Schedule (November 2016)

Sun	Mon	Tue	Wed	Thur	Fri	Sat
		1 November 2016	2	3	4 TSP Monitoring Noise Monitoring	5
6	7	8	9	10 TSP Monitoring Noise Monitoring	11	12
13	14	15	16 TSP Monitoring Noise Monitoring	17	18	19
20	21	22 TSP Monitoring Noise Monitoring	23	24	25	26
27	28 TSP Monitoring Noise Monitoring	29	30			

- 1. Actual monitoring may be subjected to change due to any safety concern or adverse weather condition
- 2. Monitoring Locations KTD1a: Centre of Excellence in Paediatric (Children's Hospital), KTD2a: G/IC Zone next to Kwun Tong Bypass (Future at Site 3C1), KER1a: Site Boundary at Cheung Yip Street
- 3. TSP Monitoring: 24-hours TSP Monitoring per 6 days, and 3 x 1-hour TSP Monitoring per 6 days (as required in case of complaints)
- 4. Noise Monitoring: Leg (30 min) between 0700 and 1900 hours.

Room 723 & 725, 7/F, Block B,

Profit Industrial Building, 1-15 Kwai Fung Crescent, Kwai Fong,

: (852)-24508238 : (852)-24508032 Fax Hong Kong. Email : mcl@fugro.com.hk



Project: KL/2014/03 - Kai Tak Development - Stage 3 Infrastructure Works for Developments at the **Southern Part of the Former Runway**

Impact Monitoring Schedule (December 2016)

Sun	Mon	Tue	Wed	Thur	Fri	Sat
				1 December 2016	2	3 TSP Monitoring Noise Monitoring
4	5	6	7	8	9 TSP Monitoring Noise Monitoring	10
11	12	13	14	15 TSP Monitoring Noise Monitoring	16	17
18	19	20 TSP Monitoring Noise Monitoring	21	22	23	24 TSP Monitoring Noise Monitoring
25	26	27	28	29	30 TSP Monitoring Noise Monitoring	31

- 1. Actual monitoring may be subjected to change due to any safety concern or adverse weather condition
- 2. Monitoring Locations KTD1a: Centre of Excellence in Paediatric (Children's Hospital), KTD2a: G/IC Zone next to Kwun Tong Bypass (Future at Site 3C1), KER1a: Site Boundary at Cheung Yip Street
- 3. TSP Monitoring: 24-hours TSP Monitoring per 6 days, and 3 x 1-hour TSP Monitoring per 6 days (as required in case of complaints)
- 4. Noise Monitoring: Leq (30 min) between 0700 and 1900 hours.

Room 723 & 725, 7/F, Block B, Profit Industrial Building, 1-15 Kwai Fung Crescent, Kwai Fong, Hong Kong.. : (852)-24508238 : (852)-24508032 Fax : mcl@fugro.com.hk Email



Appendix F

Air Quality Monitoring Data

24-hour TSP Monitoring Result for Kai Tak Development - Stage 3 Infrastructure Works for Developments at the Southern Part of the Former Runway

KTD1a - Centre of Excellence in Paediatrics (Children's Hospital)

Start Date	Weather	Air Temperature	Atmospheric Pressure, Pa	Filter W		Particulate weight (g)				Average flow	Total volume	Conc. (ug/m³)	Action Level	Limit Level
	Condition	(K)	(mmHg)	Initial	Final	weight (g)	11116(1113)	Initial	Final	(m³/min.)	(m ³⁾	(ug/III)	(ug/m ³)	(ug/m ³)
2-Sep-16	Cloudy	301.7	751.6	2.8388	2.9264	0.0876	24	1.03	1.05	1.04	1485.0	59		
8-Sep-16	Cloudy	301.4	756.1	2.8540	3.0154	0.1614	24	1.16	1.17	1.16	1703.1	95		
14-Sep-16	Sunny	302.6	753.4	2.8364	2.9071	0.0707	24	0.98	0.99	0.98	1007.9	70	177	260
20-Sep-16	Cloudy	298.5	759.1	2.8617	2.9975	0.1358	24	1.05	1.05	1.05	1087.4	125	I '''	200
26-Sep-16	Cloudy	301.5	755.8	2.7497	2.9244	0.1747	24	0.98	0.99	0.98	1417.6	123		
30-Sep-16	Sunny	298.1	755.8	2.8540	3.1188	0.2648	24	1.57	1.58	1.58	2327.8	114		
		•	•	<u> </u>							Min	59		<u> </u>
											Max	125	Ī	

K I D2a - G/	1D2a - G/IC Zone next to Kwun Tong Bypass (Future Hospital at Site 3C1)													
	Weather	Air	Atmospheric	Filter W	oight (g)	Particulate	Compling	Flow	Rate	Average	Total	Conc.	Action	Limit
Start Date		Temperature	Pressure, Pa	i iitei vv	eigrit (g)	weight (g)		/mº/i	min.)	flow	volume	(ug/m ³)	Level	Level
	Condition	(K)	(mmHg)	Initial	Final	weight (g)	Tillie(IIIS)	Initial	Final	(m³/min.)	(m ³⁾	(ug/III)	(ug/m ³)	(ug/m ³)
2-Sep-16	Cloudy	301.7	751.6	2.8492	2.9122	0.0630	24	1.19	1.27	1.23	1770.0	36		
8-Sep-16	Cloudy	301.4	756.1	2.8401	2.9096	0.0695	24	1.31	1.32	1.32	1897.3	37		
14-Sep-16	Sunny	302.6	753.4	2.8294	2.9088	0.0794	24	1.08	1.09	1.09	1562.6	51	157	260
20-Sep-16	Cloudy	298.5	759.1	2.8556	3.0042	0.1486	24	1.23	1.27	1.25	1800.1	83	137	200
26-Sep-16	Cloudy	301.5	755.8	2.7370	2.8700	0.1330	24	1.25	1.32	1.29	1855.7	72		
30-Sep-16	Sunny	298.1	755.8	2.8551	2.9804	0.1253	24	1.32	1.32	1.32	1902.6	66		
·											Min	36		

KER1a - Si	te Bounda	ry at Cheung Yi	p Street											
Start Date	Weather	Air Temperature	Atmospheric Pressure, Pa	Filter W	eight (g)	Particulate weight (g)				Average flow	Total volume	Conc. (ug/m³)	Action Level	Limit Level
	Condition	(K)	(mmHg)	Initial	Final	weight (g)	111116(1113)	Initial	Final	(m³/min.)	(m ³⁾	(ug/III)	(ug/m ³)	(ug/m ³)
2-Sep-16	Cloudy	301.7	751.6	2.8331	2.9145	0.0814	24	0.91	0.92	0.91	1292.4	63		
8-Sep-16	Cloudy	301.4	756.1	2.8584	2.9793	0.1209	24	0.91	0.92	0.92	1300.6	93		
14-Sep-16	Sunny	302.6	753.4	2.8542	3.1091	0.2549	24	1.20	1.22	1.21	1734.6	147	172	260
20-Sep-16	Cloudy	298.5	759.1	2.8472	3.0709	0.2237	24	1.07	1.07	1.07	1550.6	144	1/2	200
26-Sep-16	Cloudy	301.5	755.8	2.8305	3.1270	0.2965	24	1.35	1.37	1.36	2031.8	146		
30-Sep-16	Sunny	298.1	755.8	2.8620	3.1586	0.2966	24	1.36	1.37	1.37	2043.3	145		

Min Max 147 Average

98

83

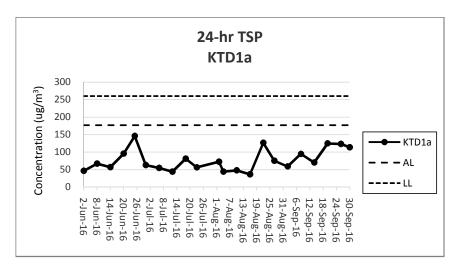
57

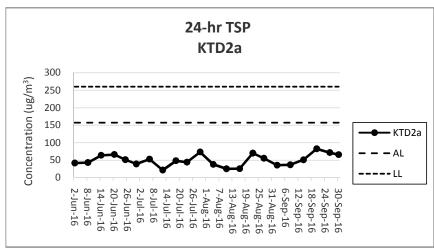
Average

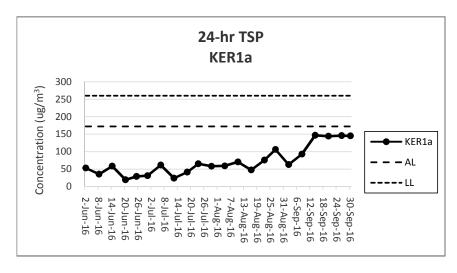
Max

Average

Underline: Exceedance of Action Level **Underline and Bold:** Exceedance of Limit Level







Note:

- 1) The major activities being carried out on site during the reporting period can be referred to Section 1.3.2.
- 2) The weather conditions during the reporting period can be referred to Appendix K.
- 3) Any other factors which might affect the monitoing results can be referred to Section 2.6.4.
- 4) QA/QC results, calibration results and detection limits can be referred to Appendix D.
- 5) The 24-hr TSP monitoring at KTD 1a on 29 July 2016 was postponed due to the insufficient power supply and rescheduled to 2 August 2016.

Room 723 & 725, 7/F, Block B, Profit Industrial Building, 1-15 Kwai Fung Crescent, Kwai Fong, Hong Kong.. : (852)-24508238 : (852)-24508032 Fax : mcl@fugro.com.hk Email



Appendix G

Noise Monitoring Data

Noise Impact Monitoring Result for Kai Tak Development - Stage 3 Infrastructure Works for Developments at the Southern Part of the Former Runway

KTD 1a: Centre of Excellence in Paediatrics (Children's Hospital)

Date	Start Time	Leq 30min dB(A)	L10 dB(A)	L90 dB(A)	Wind Speed (m/s)	Weather
2-Sep-16	11:21	71	73	65	1.6	Cloudy
8-Sep-16	13:11	71	74	63	0.9	Cloudy
14-Sep-16	11:02	72	75	68	0.5	Sunny
20-Sep-16	10:59	71	73	68	0.4	Cloudy
26-Sep-16	11:36	69	70	67	0.8	Cloudy
30-Sep-16	11:11	68	70	63	0.6	Sunny
	Max	72				
	Min	68				

KTD 2a: G/IC Zone next to Kwun Tong Bypass (Future Hospital at Site 3C1)

		Leg 30min	L10	L90	Wind Speed	
Date	Start Time	dB(A)	dB(A)	dB(A)	(m/s)	Weather
2-Sep-16	10:38	62	63	59	1.6	Cloudy
8-Sep-16	10:26	61	63	58	1.3	Cloudy
14-Sep-16	11:37	62	63	59	0.9	Sunny
20-Sep-16	13:04	64	67	61	2.2	Cloudy
26-Sep-16	10:52	62	63	59	1.4	Cloudy
30-Sep-16	10:28	61	63	58	0.8	Sunny
	Max	64				
	Min	61				
	Limit Level	75				

KER 1a: Site Boundary at Cheung Yip Street

Limit Level

Limit Level

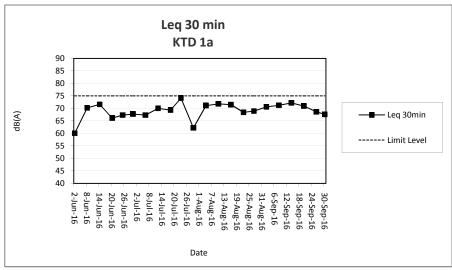
Date	Start Time	Leq 30min dB(A)	L10 dB(A)	L90 dB(A)	Wind Speed (m/s)	Weather
2-Sep-16	12:01	69	72	64	1.6	Cloudy
8-Sep-16	11:21	70	72	65	0.7	Cloudy
14-Sep-16	14:15	69	72	63	1.1	Sunny
20-Sep-16	10:22	69	71	65	1.5	Cloudy
26-Sep-16	13:04	69	71	66	1.1	Cloudy
30-Sep-16	9:47	68	70	65	0.6	Sunny
	Max	70		-	-	·
	Min	68				

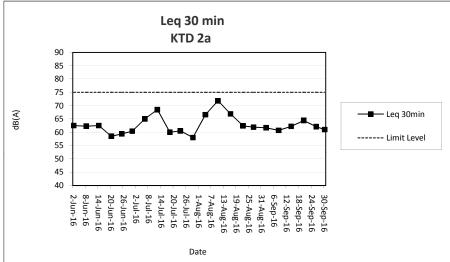
Note:

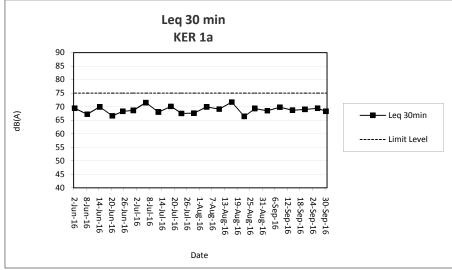
KTD1a: Façade Measurement

KTD2a & KER1a: Free-field measurement (+3dB(A) correction has been applied)

No raining or wind with speed over 5 m/s was observed during noise monitoring according to the onsite observation.







Note:

- 1) The major activities being carried out on site during the reporting period can be referred to Section 1.3.2.
- 2) The weather conditions during the reporting period can be referred to Appendix K.
- 3) Any other factors which might affect the monitoing results can be referred to Section 3.7.2.
- 4) QA/QC results, calibration results and detection limits can be referred to Appendix D.

Room 723 & 725, 7/F, Block B, Profit Industrial Building, 1-15 Kwai Fung Crescent, Kwai Fong, Hong Kong.. : (852)-24508238 : (852)-24508032 Fax : mcl@fugro.com.hk Email



Appendix H

Events and Action Plan

Room 723 & 725, 7/F, Block B, Profit Industrial Building, 1-15 Kwai Fung Crescent, Kwai Fong, Hong Kong.. : (852)-24508238 : (852)-24508032 : mcl@fugro.com.hk Tel Fax Email



	Plan for Construction Dust Monitoring ACTION						
EVENT	ET	IEC	ER	Contractor			
Action Level							
Exceedance for one sample.	I. Identify sources, investigate the causes of complaint and propose remedial measures. Inform IEC and ER. Repeat measurement to confirm finding;. Increase monitoring frequency	Check monitoring data submitted by the ET. Check the Contractor's working methods.	Notify the Contractor.	Rectify any unacceptable practices. Amend working methods agreed with the ER as appropriate.			
Exceedance for two or more consecutive samples.	1.Identify sources. 2.Inform the IEC and ER. 3.Advise the ER on the effectiveness of the proposed remedial measures; 4.Repeat measurements to confirm findings. 5.Increase monitoring frequency to daily. 6.Discuss with the IEC, ER and Contractor on remedial action required. 7.If exceedance continues, arrange meeting with the IEC, Contractor and ER. 8.If exceedance stops, cease additional monitoring.	1. Check monitoring data submitted by the ET. 2. Check the Contractor's working methods. 3. Discuss with the ET, ER and Contractor on possible remedial measures if required. 4. Advise the ER on the effectiveness of proposed remedial measures if required.	Notify the Contractor. Ensure remedial measures properly implemented.	1. Submit proposals for remedial action to the ER within 3 working days of notification. 2. Implement the agreed proposals. 3. Amend proposal as appropriate			
Limit Level Exceedance for one sample.	1. Identify sources, investigate causes of exceedance and proposed remedial measures. 2. Inform the IEC, ER, and Contractor. 3. Repeat measurement to confirm finding. 4. 4. Increase monitoring frequency to daily. 5. Assess effectiveness of the Contractor's remedial action and keep the IEC and ER informed of the results	1. Check monitoring data submitted by the ET. 2. Check the Contractor's working methods. 3. Discuss with the ET, ER and Contractor on possible remedial measures. 4. Advise the ER and ET on the effectiveness of the proposed remedial measures. 5. Supervise the implementation of remedial measures.	Confirm receipt of the notification of exceedance in writing. Notify the Contractor. Ensure remedial measures are properly implemented.	1. Take immediate action to avoid further exceedance. 2. Submit proposals for remedial action to the ER and copy to the ET and IEC within 3 working days of notification. 3. Implement the agreed proposals. 4. Amend proposal as appropriate.			
Exceedance for two or more consecutive samples	1. Notify the IEC, ER and Contractor. 2. Identify sources. 3. Repeat measurements to confirm findings. 4. Increase monitoring frequency to daily. 5. Carry out analysis of the Contractor's working procedures with the ER to determine the possible mitigation to be implemented. 6. Arrange meeting with the IEC and ER to	Discuss amongst the ER, ET and Contractor on the potential remedial action. Review the Contractor's remedial action whenever necessary to assure their effectiveness and advise the ER and ET accordingly. Supervise the implementation of remedial measures.	Confirm receipt of the notification of exceedance in writing. Notify the Contractor. In consultation with the IEC and ET, agree with the Contractor on the remedial measures to be implemented. Ensure remedial measures are properly implemented. If exceedance	Take immediate action to avoid further exceedance. Submit proposals for remedial action to the ER and copy to the IEC and ET within 3 working days of notification. Implement the agreed proposals. Resubmit proposals if problems still not under control. Stop the relevant portion of works as			

Room 723 & 725, 7/F, Block B, Profit Industrial Building, 1-15 Kwai Fung Crescent, Kwai Fong, Hong Kong.. : (852)-24508238 : (852)-24508032 : mcl@fugro.com.hk Tel Fax Email



EVENT	ACTION							
EVENT	ET IEC		ER	Contractor				
	discuss the remedial action to be taken. 7. Assess the effectiveness of the Contractor's remedial action and keep the IEC, EPD and ER informed of the results. 8. If exceedance stops, cease additional monitoring		continues, consider what portion of works is responsible and instruct the Contractor to stop that portion of works until the exceedance is abated.	determined by the ER until the exceedance is abated.				

Room 723 & 725, 7/F, Block B,

Profit Industrial Building, 1-15 Kwai Fung Crescent, Kwai Fong, Hong Kong.. Fax

: (852)-24508238 : (852)-24508032 Tel : mcl@fugro.com.hk Email



Event and Action Plan for Noise Impact

	1 Plan for Noise imp		ΓΙΟΝ	
EVENT	ET	IEC	ER	Contractor
Action Level	1.Notify the IEC, ER and Contractor. 2.Carry out investigation. 3.Report the results of investigation to the IEC and Contractor. 4.Discuss jointly with the ER and Contractor and formulate remedial measures. 5.Increase the monitoring frequency to check the mitigation effectiveness	Review the monitoring data submitted by the ET. Review the construction methods and proposed redial measures by the Contractor, and advise the ET and ER if the proposed remedial measures would be sufficient	Notify the Contractor. Require the Contractor to propose remedial measures for implementation if required.	Submit noise mitigation proposals to the ER and copy to the IEC and ET. Implement noise mitigation proposals.
Limit Level	1.Notify the IEC, ER and Contractor. 2.Identify sources. 3.Repeat measurements to confirm findings. 4.Carry out analysis of the Contractor's working procedures with the ER and Contractor to determine possible mitigations to be implemented. 5.Record the causes and action taken for the exceedances. 6.Increase the monitoring frequency. 7.Assess the effectiveness of the Contractor's remedial action with the ER and keep the IEC informed of the results. 8.If exceedance stops, cease additional monitoring	1.Discuss amongst the ER, ET and Contractor on the potential remedial action. 2.Review the Contractor's remedial action whenever necessary to assure their effectiveness and advise the ER accordingly. 3.Supervise the implementation of remedial measures.	1. Confirm receipt of notification of exceedance in writing. 2. Notify the Contractor. 3. Require the Contractor to propose remedial measures for the analysed noise problems. 4. Ensure remedial measures are properly implemented. 5. If exceedance continues, consider what portion of work is responsible and instruct the Contractor to stop that portion of works until the exceedance is abated.	1.Take immediate action to avoid further exceedance. 2.Submit proposals for remedial action to the ER and copy to the ET and IEC within 3 working days of notification. 3.Implement the agreed proposals. 4.Resubmit proposals if problems still not under control. 5.Stop the relevant portion of works as determined by the ER until the exceedance is abated.

Room 723 & 725, 7/F, Block B,

Profit Industrial Building, 1-15 Kwai Fung Crescent, Kwai Fong, Hong Kong.. : (852)-24508238 : (852)-24508032 Fax : mcl@fugro.com.hk Email



Event and Action Plan for Landscape and Visual Impact

EVENT	ACTION					
EVENI	ET	IEC	ER	Contractor		
Non-conformity on one occasion	1. Identify Source 2. Inform the IEC and the ER 3. Discuss remedial actions with the IEC, the ER and the Contractor 4. Monitor remedial actions until rectification has been completed	Check report Check the Contractor's working method Discuss with the ET and the Contractor on possible remedial measures Advise the ER on effectiveness of proposed remedial measures. Check implementation of remedial measures.	Notify Contractor Ensure remedial measures are properly implemented	Amend working methods Rectify damage and undertake any necessary replacement		
Repeated Non-conformity	1. Identify Source 2. Inform the IEC and the ER 3. Increase monitoring frequency 4. Discuss remedial actions with the IEC, the ER and the Contractor 5. Monitor remedial actions until rectification has been completed 6. If exceedance stops, cease additional monitoring	1. Check monitoring report 2. Check the Contractor's working method 3. Discuss with the ET and the Contractor on possible remedial measures 4. Advise the ER on effectiveness of proposed remedial measures 5. Supervise implementation of remedial measures.	Notify the Contractor Ensure remedial measures are properly implemented	Amend working methods Rectify damage and undertake any necessary replacement		

Room 723 & 725, 7/F, Block B, Profit Industrial Building, 1-15 Kwai Fung Crescent, Kwai Fong, Hong Kong.. : (852)-24508238 : (852)-24508032 : mcl@fugro.com.hk Tel Fax Email



Appendix I

Waste Flow Table

Room 723 & 725, 7/F, Block B,

Profit Industrial Building, 1-15 Kwai Fung Crescent, Kwai Fong, Hong Kong.. Tel : (852)-24508238 Fax : (852)-24508032 Email : mcl@fugro.com.hk



		Actual Quant	ities of Inert C&I	O Materials Gene	erated Monthly		Actual Quantities of Non-inert C&D Wastes Generated Monthly				
Monthly Ending	Total Quantity Generated (Inert C&D)	Hard Rock and Large Broken Concrete	Reused in the Contract	Reused in other Projects	Disposed as Public Fill	Imported Fill	Metals	Paper/ cardboard packaging	Plastics (see Note 2)	Chemical Waste	Others, e.g. general refuse
	(in '000m ³)	(in '000m ³)	(in '000m ³)	(in '000m ³)	(in '000m ³)	(in '000m ³)	(in '000 kg)	(in '000kg)	(in '000kg)	(in '000kg)	(in '000m ³)
2016 Jan	0.159	0.101	0.058	Nil	Nil	Nil	Nil	0.023	0.00002	0.0158	0.0335
2016 Feb	0.291	0.050	0.241	Nil	Nil	Nil	1.34	0.023	0.00002	0.0158	0.0335
2016 Mar	2.7389	0.0407	0.0662	Nil	2.632	Nil	5.92	0.023	0.00002	0.0158	0.0571
2016 Apr	4.1718	0.0578	0.462	Nil	3.652	Nil	12.5	0.023	0.00002	0.0158	0.0426
2016 May	3.592	Nil	0.299	Nil	3.293	Nil	5.23	0.023	0.00002	0.0158	0.0621
2016 June	4.6035	Nil	0.8555	Nil	3.748	Nil	Nil	0.023	0.00002	0.0158	0.0619
2016 July	6.155	0.153	0.015	Nil	5.987	Nil	7.84	0.023	0.00002	0.0158	0.0433
2016 Aug	10.231	Nil	Nil	Nil	10.231	Nil	19.93	0.023	Nil	Nil	0.0250
2016 Sept	7.2267	Nil	Nil	Nil	7.2267	Nil	33.65	0.023	Nil	Nil	0.0103
2016 Oct											
2016 Nov											
2016 Dec											
Total	39.1689	0.4025	2.00	Nil	36.7697	Nil	86.41	0.207	0.00014	0.1106	0.3687

Note:

¹⁾ The waste flow table shall also include C&D materials that are specified in the Contract to be imported for use at the Site.

²⁾ Plastics refer to plastic bottles/containers, plastic sheets/foam from packaging materials.

Room 723 & 725, 7/F, Block B,

Profit Industrial Building, 1-15 Kwai Fung Crescent, Kwai Fong, : (852)-24508238 : (852)-24508032 Fax Hong Kong.. Email : mcl@fugro.com.hk



Appendix J

Environmental Mitigation Implementation Schedule (EMIS)

Room 723 & 725, 7/F, Block B, Profit Industrial Building,

1-15 Kwai Fung Crescent, Kwai Fong, Hong Kong..



EIA Ref	EM&A Ref	Environmental Protection Measures / Mitigation Measures	Who to implement the measure	Location / Timing	Construction Phase Implementation Status
Air Quality Measur	res_				
New Distributor Ro	oads Serving the Pla	anned KTD			
AEIAR-130/2009 S3.2	AEIAR 130/2009 EM&A Manual S2.2	8 times daily watering of the work site with active dust emitting activities.	Contractor	All relevant worksites	Implemented
Decommissioning	of the Radar Station	n of the former Kai Tak Airport			1
AEIAR-130/2009 S5.2.19	AEIAR 130/2009 EM&A Manual S4.2.4	The excavation area should be limited to as small in size as possible and backfilled with clean and/or treated soil shortly after excavation work. The exposed excavated area should be covered by the tarpaulin during night time. The top layer soils should be sprayed with fine misting of water immediately before the excavation.	Contractor	All relevant worksites	Not Applicable
Trunk Road T2	I				1
AEIAR-174/2013 S4.9.2.1	AEIAR-174/2013 EM&A Manual S2.3.1.1	Watering of the construction areas 12 times per day to reduce dust emissions by 91.7%, with reference to the "Control of Open Fugitive Dust Sources" (USEPA AP-42). The amount of water to be applied would be 0.91L/m2 for the respective watering frequency.	Contractor	All relevant worksites	Implemented
		Dust enclosures with watering would be provided along the loading ramps and conveyor belts for unloading the C&D materials to the barge for dust suppression.	Contractor	All relevant worksites	Not Applicable
		8 km per hour is the recommended limit of the speed for vehicles on unpaved site roads.	Contractor	All relevant worksites	Implemented
		Good Site Practices			
AEIAR-130/2009	AEIAR 130/2009	Stockpiling site(s) should be lined with impermeable sheeting and bunded. Stockpiles should	Contractor	All relevant	Partially

Room 723 & 725, 7/F, Block B, Profit Industrial Building,

Tel : (852)-24508238 Fax : (852)-24508032 Email : mcl@fugro.com.hk 1-15 Kwai Fung Crescent, Kwai Fong, Hong Kong..



EIA Ref	EM&A Ref	Environmental Protection Measures / Mitigation Measures	Who to implement the measure	Location / Timing	Construction Phase Implementation Status	
S3.2, S5.2.19, AEIAR-174/2013	EM&A Manual S2.2. S4.2. AEIAR-	be fully covered by impermeable sheeting to reduce dust emission.		worksites	Implemented	
S4.9.2.2	174/2013 EM&A Manual S2.3.1.2	Use of regular watering to reduce dust emissions from exposed site surfaces and unpaved roads, particularly during dry weather. Use of frequent watering for particularly dusty construction areas and areas close to ASRs.	Contractor	All relevant worksites	Implemented	
		Misting for the dusty material should be carried out before being loaded into the vehicle. Any vehicle with an open load carrying area should have properly fitted side and tail boards.	Contractor	All relevant worksites	Implemented	
		Material having the potential to create dust should not be loaded from a level higher than the side and tail boards and should be dampened and covered by a clean tarpaulin.	Contractor	All relevant worksites	Implemented	
		Tarpaulin covering of all dusty vehicle loads transported to, from and between site locations; The tarpaulin should be properly secured and should extent at least 300 mm over the edges of the sides and tailboards. The material should also be dampened if necessary before transportation.	Contractor	All relevant worksites	Implemented	
		The vehicles should be restricted to maximum speed of 10 km per hour. Confined haulage and delivery vehicle to designated roadways insider the site. Onsite unpaved roads should be compacted and kept free of lose materials.	Contractor	All relevant worksites	Implemented	
			Vehicle washing facilities should be provided at every vehicle exit point. Every vehicle should be washed to remove any dusty materials from its body and wheels before leaving the construction sites.	Contractor	All relevant worksites	Implemented
			The area where vehicle washing takes place and the section of the road between the washing facilities and the exit point should be paved with concrete, bituminous materials or hardcores.			
		Every main haul road should be scaled with concrete and kept clear of dusty materials or sprayed with water so as to maintain the entire road surface wet.	Contractor	All relevant worksites	Implemented	
		Every stock of more than 20 bags of cement or dry pulverised fuel ash (PFA) should be covered entirely by impervious sheeting or placed in an area sheltered on the top and the 3 sides.	Contractor	All relevant worksites	Implemented	

Room 723 & 725, 7/F, Block B, Profit Industrial Building,

1-15 Kwai Fung Crescent, Kwai Fong, Hong Kong..



EIA Ref	EM&A Ref	Environmental Protection Measures / Mitigation Measures	Who to implement the measure	Location / Timing	Construction Phase Implementation Status
		Cement or dry PFA delivered in bulk should be stored in a closed silo fitted with an audible high level alarm which is interlocked with the material filling line and no overfilling is allowed.	Contractor	All relevant worksites	Implemented
		Loading, unloading, transfer, handling or storage of bulk cement or dry PFA should be carried out in a totally enclosed system or facility, and any vent or exhaust should be fitted with an effective fabric filter or equivalent air pollution control system.	Contractor	All relevant worksites	Implemented
		Side enclosure and covering of any aggregate or dusty material storage piles to reduce emissions. Where this is not practicable owing to frequent usage, watering shall be applied to aggregate fines.	Contractor	All relevant worksites	Partially Implemented
		Open stockpiles shall be avoided or covered. Prevent placing dusty material storage piles near ASRs.	Contractor	All relevant worksites	Partially Implemented
		Routing of vehicles and position of construction plant should be at the maximum possible distance from ASRs.	Contractor	All relevant worksites	Not Applicable
		Dark smoke			
		Dark smoke emission shall be control in accordance with the Air Pollution Control (Smoke) Regulation and ETWB TCW 19/2005.	Contractor	All relevant worksites	Implemented
		Plant and equipment should be well maintained to prevent dark smoke emission.	Contractor	All relevant worksites	Implemented
Noise Measures					
Trunk Road T2					
AEIAR-174/2013 \$5.9.2.1	AEIAR-174/2013 EM&A Manual S3.4.1.1	The use of quieter plant, including Quality Powered Mechanical Equipment (QPME) is specified for the list of equipment: • Concrete lorry mixer • Dump Truck, 5.5 tonne < gross vehicle weight <= 38 tonne • Generator, Super Silenced, 70 dB(A) at 7m	Contractor	All relevant worksites	Implemented

Room 723 & 725, 7/F, Block B, Profit Industrial Building,

1-15 Kwai Fung Crescent, Kwai Fong, Hong Kong..



EIA Ref	EM&A Ref	Environmental Protection Measures / Mitigation Measures	Who to implement the measure	Location / Timing	Construction Phase Implementation Status
		Poker, vibratory, Hand-held (electric) Water Pump, Submersible (Electric) Mobile Crane - KOBELCO CKS900 Excavator, wheeled/tracked - HYUNDAI R80CR-9			
		Use of temporary or fixed noise barriers with a surface density of at least 10kg/m² to screen noise from movable and stationary plant.	Contractor	All relevant worksites	Not Applicable
		Use of enclosures with covers at top and three sides and a surface density of at least 10kg/m ² to screen noise from generally static noisy plant such as air compressors.	Contractor	All relevant worksites	Not Applicable
		Use of acoustic fabric for the silent piling system, drill rigs, rock drills etc.	Contractor	All relevant worksites	Implemented
		Good Site Practices			
AEIAR-130/2009 S3.3, S5.3.10, AEIAR-174/2013	AEIAR 130/2009 EM&A Manual	Only well-maintained plant should be operated on-site and plant shall be serviced regularly during the construction/ decommissioning program.	Contractor	All relevant worksites	Implemented
S5.9.2.1	S2.3, S4.3.2, AEIAR-174/2013 EM&A Manual S3.4.1.1	Silencers or mufflers on construction equipment should be utilized and shall be properly maintained during the construction/ decommissioning program.	Contractor	All relevant worksites	Not Applicable
	53.4.1.1	Mobile plant, if any, should be sited as far away from NSRs as possible.	Contractor	All relevant worksites	Implemented
		Machines and plant (such as trucks) that may be in intermittent use shall be shut down between works periods or should be throttled down to a minimum.	Contractor	All relevant worksites	Implemented
		Plant known to emit noise strongly in one direction shall, wherever possible, be orientated so that the noise is directed away from the nearby NSRs.	Contractor	All relevant worksites	Implemented
		Material stockpiles and other structures should be effectively utilized, wherever practicable, in screening noise from on-site construction/ decommissioning activities.	Contractor	All relevant worksites	Implemented

Room 723 & 725, 7/F, Block B, Profit Industrial Building,

1-15 Kwai Fung Crescent, Kwai Fong, Hong Kong..



EIA Ref	EM&A Ref	Environmental Protection Measures / Mitigation Measures	Who to implement the measure	Location / Timing	Construction Phase Implementation Status
		Use of site hoarding as a noise barrier to screen noise at low level NSRs.	Contractor	All relevant worksites	Implemented
		For the use of hand held percussive breakers (with mass of above 10kg) and portable air compressors (supply air at 500 kPa or above), the noise level of such PME shall comply with a stringent noise emission standard and a noise emission label shall be obtained from the DEP before use at any time in construction site.	Contractor	All relevant worksites	Implemented
		Quiet powered mechanical equipment (PME) shall be used for the construction of the Project.	Contractor	All relevant worksites	Implemented
		Full enclosures shall be used to screen noise from relatively static PMEs (including air compressor, bar bender, concrete pump, generator and water pump) from sensitive receiver(s).	Contractor	All relevant worksites	Not Applicable
		Movable cantilevered noise barriers shall be used to screen noise from mobile PMEs (including asphalt paver, breaker, excavator and hand-held breaker) from sensitive receiver(s). These movable cantilevered noise barriers shall be located close to the mobile PMEs and shall be moved/adjusted iteratively in step with each movement of the corresponding mobile PMEs in order to maximize their noise reduction effects.	Contractor	All relevant worksites	Not Applicable
		Only approved or exempted Non-road Mobile Machineries (NRMMs) including regulated machines and non-road vechicles with proper labels are allowed to be used in specified activities on-site.	Contractor	All relevant worksites	Implemented
Water Quality Mea	sures				
Trunk Road T2					
		Accidental Spillage			
AEIAR-174/2013 S6.4.8.5	AEIAR-174/2013 EM&A Manual S4.2.1.1	All bentonite slurry should be stored in a container that resistant to corrosion, maintained in good conditions and securely closed; The container should be labelled in English and Chinese and note that the container is for storage of bentonite slurry only.	Contractor	All relevant worksites	Implemented

Room 723 & 725, 7/F, Block B, Profit Industrial Building,

Tel : (852)-24508238 Fax : (852)-24508032 Email : mcl@fugro.com.hk 1-15 Kwai Fung Crescent, Kwai Fong, Hong Kong..



EIA Ref	EM&A Ref	Environmental Protection Measures / Mitigation Measures	Who to implement the measure	Location / Timing	Construction Phase Implementation Status
		The storage container should be placed on an area of impermeable flooring and bunded with capacity to accommodate 110% of the volume of the container size or 20% by volume stored in the area and enclosed with at least 3 sides.	Contractor	All relevant worksites	Implemented
		The storage container should be sufficiently covered to prevent rainfall entering the container or bunded area (water collected within the bund must be tested and disposed of as chemical waste, if necessary). An emergency clean up kit shall be readily available where bentonite fluid will be stored or used.	Contractor	All relevant worksites	Implemented
		The handling and disposal of bentonite slurries should be undertaken in accordance within ProPECC PN 1/94. Surplus bentonite slurries used in construction works shall be reconditioned and reused wherever practicable. Residual bentonite slurry shall be disposed of from the site as soon as possible as stipulated in Clause 8.56 of the General Specification for Civil Engineering Works. The Contractor should explore alternative disposal outlets for the residual bentonite slurry (dewatered bentonite slurry to be disposed to a public filling area and liquid bentonite slurry, if mixed with inert fill material, to be disposed to a public filling area) and disposal at landfill should be the last resort.	Contractor	All relevant worksites	Implemented
AEIAR-174/2013 S6.4.8.8	AEIAR-174/2013 EM&A Manual S4.2.1.1	In order to protect against impacts to the surrounding marine waters of the KTTS and Victoria Harbour in the event of an accidental spillage of fuel or oil, the Contractor will be required to prepare a spill response plan to the satisfaction of AFCD, EPD, FSD, Police, TD and WSD to define procedures for the control, containment and clean-up of any spillage that could occur on the construction site.	Contractor	All relevant worksites	Implemented
		Dredging, Reclamation and Filling			
		No dredging, reclamation or filling in the marine environment shall be carried out.	Contractor	All relevant worksites	Implemented
Decommissioning	of the Radar Station	n of the former Kai Tak Airport			
		Building Demolition			

Room 723 & 725, 7/F, Block B, Profit Industrial Building,

1-15 Kwai Fung Crescent, Kwai Fong, Hong Kong..



EIA Ref	EM&A Ref	Environmental Protection Measures / Mitigation Measures	Who to implement the measure	Location / Timing	Construction Phase Implementation Status
AEIAR-130/2009 S5.4	AEIAR 130/2009 EM&A Manual S4.4	The site practices outlined in ProPECC PN 1/94 "Construction Site Drainage" should be followed as far as practicable in order to minimise surface runoff and the chance of erosion.	Contractor	All relevant worksites	Not Applicable
	54.4	There is a need to apply to EPD for a discharge licence under the WPCO for discharging effluent from the construction site. The discharge quality is required to meet the requirements specified in the discharge licence. All the runoff, wastewater or extracted groundwater generated from the works areas should be treated so that it satisfies all the standards listed in the TM-DSS. It is anticipated that the wastewater generated from the works areas would be of small quantity. Monitoring of the treated effluent quality from the works areas should be carried out in accordance with the WPCO license which is under the ambit of regional office (RO) of EPD.	Contractor	All relevant worksites	Implemented
		General Construction Works			
		Construction Runoff			
AEIAR- 130/2009 S3.4, S5.4/ AEIAR- 174/2013 S6.4.8.1	AEIAR 130/2009 EM&A Manual S2.4, S4.4/ AEIAR- 174/2013 EM&A Manual S4.2.1.1	Exposed soil areas should be minimised to reduce the potential for increased siltation, contamination of runoff, and erosion. Construction runoff related impacts associated with the above ground construction activities can be readily controlled through the use of appropriate mitigation measures which include the use of sediment traps and adequate maintenance of drainage systems to prevent flooding and overflow.	Contractor	All relevant worksites	Implemented
		Construction site should be provided with adequately designed perimeter channel and pretreatment facilities and proper maintenance. The boundaries of critical areas of earthworks should be marked and surrounded by dykes or embankments for flood protection. Temporary ditches should be provided to facilitate runoff discharge into the appropriate watercourses, via a silt retention pond. Permanent drainage channels should incorporate sediment basins or traps and baffles to enhance deposition rates. The design of efficient silt removal facilities should be based on the guidelines in Appendix A1 of ProPECC PN 1/94.	Contractor	All relevant worksites	Implemented
		Ideally, construction works should be programmed to minimise surface excavation works during the rainy season (April to September). All exposed earth areas should be completed as soon as possible after earthworks have been completed, or alternatively, within 14 days of the cessation of earthworks where practicable. If excavation of soil cannot be avoided during the	Contractor	All relevant worksites	Implemented

Room 723 & 725, 7/F, Block B, Profit Industrial Building,

1-15 Kwai Fung Crescent, Kwai Fong, Hong Kong..



EIA Ref	EM&A Ref	Environmental Protection Measures / Mitigation Measures	Who to implement the measure	Location / Timing	Construction Phase Implementation Status
		rainy season, or at any time of year when rainstorms are likely, exposed slope surfaces should be covered by tarpaulin or other means.			
		Sediment tanks of sufficient capacity, constructed from pre-formed individual cells of approximately 6 to 8 m3 capacity, are recommended as a general mitigation measure which can be used for settling surface runoff prior to disposal. The system capacity is flexible and able to handle multiple inputs from a variety of sources and particularly suited to applications where the influent is pumped.	Contractor	All relevant worksites	Implemented
		Open stockpiles of construction materials (for examples, aggregates, sand and fill material) of more than 50 m³ should be covered with tarpaulin or similar fabric during rainstorms. Measures should be taken to prevent the washing away of construction materials, soil, silt or debris into any drainage system.	Contractor	All relevant worksites	Partially Implemented
		Manholes (including newly constructed ones) should always be adequately covered and temporarily sealed so as to prevent silt, construction materials or debris being washed into the drainage system and storm runoff being directed into foul sewers.	Contractor	All relevant worksites	Implemented
		Precautions to be taken at any time of year when rainstorms are likely, actions to be taken when a rainstorm is imminent or forecast, and actions to be taken during or after rainstorms are summarised in Appendix A2 of ProPECC PN 1/94. Particular attention should be paid to the control of silty surface runoff during storm events.	Contractor	All relevant worksites	Not Applicable
		Oil interceptors should be provided in the drainage system and regularly cleaned to prevent the release of oils and grease into the storm water drainage system after accidental spillages. The interceptor should have a bypass to prevent flushing during periods of heavy rain.	Contractor	All relevant worksites	Not Applicable
		An adequately designed and located wheel washing bay should be provided at every site exit, and wash-water should have sand and silt settled out and removed at least on a weekly basis to ensure the continued efficiency of the process. The section of access road leading to, and exiting from, the wheel-wash bay to the public road should be paved with sufficient backfall toward the wheel-wash bay to prevent vehicle tracking of soil and silty water to public roads and drains.	Contractor	All relevant worksites	Implemented

Room 723 & 725, 7/F, Block B, Profit Industrial Building,

Tel : (852)-24508238 Fax : (852)-24508032 Email : mcl@fugro.com.hk 1-15 Kwai Fung Crescent, Kwai Fong, Hong Kong..



EIA Ref	EM&A Ref	Environmental Protection Measures / Mitigation Measures	Who to implement the measure	Location / Timing	Construction Phase Implementation Status
		<u>Drainage</u>			
		It is recommended that on-site drainage system should be installed prior to the commencement of other construction activities. Sediment traps should be installed in order to minimise the sediment loading of the effluent prior to discharge into foul sewers. There should be no direct discharge of effluent from the site into the sea.	Contractor	All relevant worksites	Implemented
		All temporary and permanent drainage pipes and culverts provided to facilitate runoff discharge should be adequately designed for the controlled release of storm flows. All sediment control measures should be regularly inspected and maintained to ensure proper and efficient operation at all times and particularly following rain storms. The temporarily diverted drainage should be reinstated to its original condition when the construction work has finished or the temporary diversion is no longer required.	Contractor	All relevant worksites	Implemented
		Stormwater Discharges			
		Minimum distances of 100 m should be maintained between the existing or planned stormwater discharges and the existing or planned seawater intakes.	Contractor	All relevant worksites	Not Applicable
		Sewage Effluent			
		Construction work force sewage discharges on site are expected to be connected to the existing trunk sewer or sewage treatment facilities. The construction sewage may need to be handled by portable chemical toilets prior to the commission of the on-site sewer system. Appropriate numbers of portable toilets should be provided by a licensed contractor to serve the large number of construction workers over the construction site. The Contractor should also be responsible for waste disposal and maintenance practices.	Contractor	All relevant worksites	Implemented
		Debris and Litter			
		In order to maintain water quality in acceptable conditions with regard to aesthetic quality, contractors should be required, under conditions of contract, to ensure that site management is optimised and that disposal of any solid materials, litter or wastes to marine waters does not occur. Debris and refuse generated on-site should be collected, handled and disposed of	Contractor	All relevant worksites	Implemented

Room 723 & 725, 7/F, Block B, Profit Industrial Building,

1-15 Kwai Fung Crescent, Kwai Fong, Hong Kong..



EIA Ref	EM&A Ref	Environmental Protection Measures / Mitigation Measures	Who to implement the measure	Location / Timing	Construction Phase Implementation Status
		properly to avoid entering into the adjacent harbour waters. Stockpiles of cement and other construction materials should be kept covered when not being used.			
		Accidental Spillage			
		Oils and fuels should only be used and stored in designated areas which have pollution prevention facilities. To prevent spillage of fuels and solvents to the nearby harbour waters, all fuel tanks and storage areas should be provided with locks and be sited on sealed areas, within bunds of a capacity equal to 110% of the storage capacity of the largest tank, to prevent spilled fuel oils from reaching the coastal waters of the Victoria Harbour WCZ. The bund should be drained of rainwater after a rain event.	Contractor	All relevant worksites	Implemented
		Waste Management Measures			
		Waste Management Plan			
AEIAR-174/2013 S11.4.8.1	AEIAR-174/2013 EM&A Manual S9.2.1.2	Contractor should be requested to submit an outline Waste Management Plan (WMP) prior to the commencement of construction work, in accordance with the ETWB TC(W) No.19/2005 so as to provide an overall framework of waste management and reduction.	Contractor	All relevant worksites	Implemented
		Good Site Practices			
AEIAR-130/2009 S3.5, S5.5	AEIAR 130/2009 EM&A Manual S2.5, S4.5	Nomination of an approved person, such as a site manager, to be responsible for good site practices, arrangements for collection and effective disposal to an appropriate facility, of all wastes generated at the site.	Contractor	All relevant worksites	Implemented
		Training of site personnel in proper waste management and chemical waste handling procedures.	Contractor	All relevant worksites	Implemented
		Provision of sufficient waste disposal points and regular collection for disposal.	Contractor	All relevant worksites	Partially Implemented
		Appropriate measures to minimize windblown litter and dust during transportation of waste by either covering trucks or by transporting wastes in enclosed containers.	Contractor	All relevant worksites	Implemented

Room 723 & 725, 7/F, Block B, Profit Industrial Building,

1-15 Kwai Fung Crescent, Kwai Fong, Hong Kong..



EIA Ref	EM&A Ref	Environmental Protection Measures / Mitigation Measures	Who to implement the measure	Location / Timing	Construction Phase Implementation Status
		A recording system for the amount of wastes generated, recycled and disposed of (including the disposal sites).	Contractor	All relevant worksites	Implemented
		Waste Reduction Measures			
		Sort C&D waste from demolition of the remaining structures to recover recyclable portions such as metals.	Contractor	All relevant worksites	Not Applicable
		Segregation and storage of different types of waste in different containers, skips or stockpiles to enhance reuse or recycling of materials and their proper disposal.	Contractor	All relevant worksites	Implemented
		Encourage collection of aluminum cans, PET bottles and paper by providing separate labelled bins to enable these wastes to be segregated from other general refuse generated by the work force.	Contractor	All relevant worksites	Implemented
		Any unused chemicals or those with remaining functional capacity should be recycled.	Contractor	All relevant worksites	Implemented
		Proper storage and site practices to minimize the potential for damage or contamination of construction materials.	Contractor	All relevant worksites	Implemented
		Construction and Demolition Materials			
		Where it is unavoidable to have transient stockpiles of C&D material within the work site pending collection for disposal, the transient stockpiles shall be located away from waterfront or storm drains as far as possible.	Contractor	All relevant worksites	Implemented
		Open stockpiles of construction materials or construction wastes on-site should be covered with tarpaulin or similar fabric.	Contractor	All relevant worksites	Partially Implemented
		Skip hoist for material transport should be totally enclosed by impervious sheeting.	Contractor	All relevant worksites	Implemented

Room 723 & 725, 7/F, Block B, Profit Industrial Building,

Tel : (852)-24508238 Fax : (852)-24508032 Email : mcl@fugro.com.hk 1-15 Kwai Fung Crescent, Kwai Fong, Hong Kong..



EIA Ref	EM&A Ref	Environmental Protection Measures / Mitigation Measures	Who to implement the measure	Location / Timing	Construction Phase Implementation Status
		Every vehicle should be washed to remove any dusty materials from its body and wheels before leaving a construction site.	Contractor	All relevant worksites	Implemented
		The area where vehicle washing takes place and the section of the road between the washing facilities and the exit point should be paved with concrete, bituminous materials or hardcores.	Contractor	All relevant worksites	Implemented
		The load of dusty materials carried by vehicle leaving a construction site should be covered entirely by clean impervious sheeting to ensure dust materials do not leak from the vehicle.	Contractor	All relevant worksites	Implemented
		All dusty materials should be sprayed with water prior to any loading, unloading or transfer operation so as to maintain the dusty materials wet.	Contractor	All relevant worksites	Implemented
		The height from which excavated materials are dropped should be controlled to a minimum practical height to limit fugitive dust generation from unloading.	Contractor	All relevant worksites	Implemented
		When delivering inert C&D material to public fill reception facilities, the material should consist entirely of inert construction waste and of size less than 250mm or other sizes as agreed with the Secretary of the Public Fill Committee. In order to monitor the disposal of the surplus C&D material at the designed public fill reception facility and to control fly tipping, a trip-ticket system as stipulated in the ETWB TCW No. 31/2004 "Trip Ticket System for Disposal of Construction and Demolition Materials" should be included as one of the contractual requirements and implemented by an Environmental Team undertaking the Environmental Monitoring and Audit work. An Independent Environmental Checker should be responsible for auditing the results of the system.	Contractor	All relevant worksites	Implemented
		Chemical Waste			
		After use, chemical wastes (for example, cleaning fluids, solvents, lubrication oil and fuel) should be handled according to the Code of Practice on the Packaging, Labelling and Storage of Chemical Wastes. Spent chemicals should be collected by a licensed collector for disposal at the CWTF or other licensed facility, in accordance with the Waste Disposal (Chemical Waste) (General) Regulation.	Contractor	All relevant worksites	Partially Implemented

Room 723 & 725, 7/F, Block B, Profit Industrial Building,

1-15 Kwai Fung Crescent, Kwai Fong, Hong Kong..



EIA Ref	EM&A Ref	Environmental Protection Measures / Mitigation Measures		Location / Timing	Construction Phase Implementation Status
		General Refuse			
	General refuse should be stored in enclosed bins or compaction units separate from C&D material. A licensed waste collector should be employed by the contractor to remove general refuse from the site, separately from C&D material. Effective collection and storage methods (including enclosed and covered area) of site wastes would be required to prevent waste materials from being blown around by wind, wastewater discharge by flushing or leaching into the marine environment, or creating odour nuisance or pest and vermin problem.		Contractor	All relevant worksites	Implemented
Land Contamination	on Measures				
		For any excavation works conducted at Radar Station			
AEIAR-130/2009 S3.6.57	AEIAR 130/2009 EM&A Manual S4.6	As the risk due to dermal contact with groundwater by site workers is uncertain, it is recommended that personnel protective equipment (PPE) be used by site workers as a mitigation measure.		All relevant worksites	Not Applicable
Landscape and Vis	sual Impact				1
New Distributor Ro	ads Serving the Pla	anned KTD			
		Construction Phase			
AEIAR-130/2009 \$3.8.12	AEIAR 130/2009 EM&A Manual	All existing trees should be carefully protected during construction.	Contractor	All relevant worksites	Not Applicable
\$2.8		Trees unavoidably affected by the works should be transplanted where practical. Detailed transplanting proposal will be submitted to relevant government departments for approval in accordance with ETWBC 2/2004 and 3/2006. Final locations of transplanted trees should be agreed prior to commencement of the work.	Contractor	All relevant worksites	Not Applicable
		Control of night-time lighting.	Contractor	All relevant worksites	Not Applicable

Room 723 & 725, 7/F, Block B, Profit Industrial Building,

1-15 Kwai Fung Crescent, Kwai Fong, Hong Kong..



EIA Ref	EM&A Ref	Environmental Protection Measures / Mitigation Measures		Location / Timing	Construction Phase Implementation Status
		Erection of decorative screen hoarding.	Contractor	All relevant worksites	Implemented
Trunk Road T2					
		Construction Phase			
AEIAR-174/2013 S9.9.1.1	AEIAR-174/2013 EM&A Manual S7.2.1.2	All works shall be carefully designed to minimize impacts on existing landscape resources and visually sensitive receivers. Existing trees within works area shall be retained and protected.	Contractor	All relevant worksites	Not Applicable
	37.2.1.2	Existing trees of good quality and condition that are unavoidably affected by the works should be transplanted.		All relevant worksites	Not Applicable
		Large temporary stockpiles of excavated material shall be covered with unobtrusive sheeting to prevent dust and dirt spreading to adjacent landscape areas and vegetation, and to create a neat and tidy visual appearance.	Contractor	All relevant worksites	Partially Implemented
		Construction plant and building material shall be orderly and carefully stored in order to create a neat and tidy visual appearance.	Contractor	All relevant worksites	Implemented
		Erection of decorative screen hoarding should be designed to be compatible with the existing urban context.	Contractor	All relevant worksites	Implemented
		All lighting in construction site shall be carefully controlled to minimize light pollution and night-time glare to nearby residences and GIC user. The contractor shall consider other security measures, which shall minimize the visual impacts.	Contractor	All relevant worksites	Not Applicable
General Condition			- '		•
		The Permit Holder shall display conspicuously a copy of this Permit on the Project site(s) at all vehicular site entrances/exits or at a convenient location for public's information at all times. The Permit Holder shall ensure that the most updated information about the Permit, including any amended Permit, is displayed at such locations. If the Permit Holder surrenders a part or the whole of the Permit, the notice he sends to the Director shall also be displayed at the same	Contractor	All relevant worksites	Implemented

Room 723 & 725, 7/F, Block B,

Profit Industrial Building, 1-15 Kwai Fung Crescent, Kwai Fong, Hong Kong.. Tel : (852)-24508238 Fax : (852)-24508032 Email : mcl@fugro.com.hk



EIA Ref	EM&A Ref	Environmental Protection Measures / Mitigation Measures	Who to implement the measure	Location / Timing	Construction Phase Implementation Status
		locations as the original Permit. The suspended, varied or cancelled Permit shall be removed from display at the Project site(s).			

Implementation status: Implemented / Partially Implemented / Not Implemented / Not Applicable

Room 723 & 725, 7/F, Block B,

Profit Industrial Building, 1-15 Kwai Fung Crescent, Kwai Fong, Hong Kong.. : (852)-24508238 : (852)-24508032 Tel Fax Email : mcl@fugro.com.hk



Appendix K

Weather and Meteorological Conditions during Reporting Month

Room 723 & 725, 7/F, Block B, Profit Industrial Building, 1-15 Kwai Fung Crescent, Kwai Fong, Hong Kong.. : (852)-24508238 : (852)-24508032 : mcl@fugro.com.hk Tel Fax Email



	Mean	Air Temperature			Mean Relative	Total
Date	Pressure (hPa)	Maximum (deg. C)	Mean (deg. C)	Minimum (deg. C)	Humidity (%)	Rainfall (mm)
	-	-	September 2016	5	-	-
01	1003.3	30.0	27.9	25.2	88	68.9
02	1002.0	31.0	28.7	27.5	86	6.1
03	1002.7	31.2	28.1	25.7	87	7.0
04	1005.2	30.1	28.2	27.0	84	Trace
05	1006.1	29.2	27.1	25.8	89	75.3
06	1006.7	27.7	26.7	25.7	90	10.8
07	1007.5	28.0	26.5	25.4	90	20.4
08	1008.0	28.4	27.1	25.5	90	2.8
09	1008.4	29.4	27.0	25.5	88	16.3
10	1007.8	27.7	26.3	24.5	93	53.2
11	1008.4	31.6	28.1	25.9	87	6.6
12	1010.2	32.7	28.7	26.0	83	0.0
13	1010.2	30.9	28.2	26.0	84	8.5
14	1004.5	32.6	29.6	26.9	69	0.0
15	1002.9	31.9	29.4	28.0	68	0.7
16	1004.9	31.3	29.0	27.3	70	0.0
17	1005.7	31.6	29.3	27.3	66	0.0
18	1006.9	31.5	28.6	26.3	66	Trace
19	1008.0	32.6	28.6	25.5	73	3.8
20	1012.1	29.5	25.5	22.8	87	39.6
21	1014.4	30.6	27.1	24.7	77	2.4
22	1013.6	28.9	27.2	26.1	76	0.0
23	1012.0	29.9	27.7	26.5	78	Trace
24	1010.5	30.5	27.9	26.6	78	Trace
25	1009.8	30.5	28.1	26.9	80	0.0
26	1007.7	31.1	28.5	27.0	81	Trace
27	1002.6	34.9	31.1	27.7	68	0.0
28	999.5	32.2	30.4	28.9	58	0.0
29	1003.9	28.9	26.5	24.9	70	0.7
30	1007.7	26.4	25.1	24.1	78	0.0

Source: Hong Kong Observatory – Hong Kong Observatory

Room 723 & 725, 7/F, Block B,

Profit Industrial Building, 1-15 Kwai Fung Crescent, Kwai Fong, : (852)-24508238 : (852)-24508032 Fax Hong Kong.. Email : mcl@fugro.com.hk



Appendix L

Cumulative statistics on Environmental Complaints, Notifications of Summons and **Successful Prosecution**

Room 723 & 725, 7/F, Block B,

Profit Industrial Building, 1-15 Kwai Fung Crescent, Kwai Fong, : (852)-24508238 : (852)-24508032 Tel Fax Hong Kong.. Email : mcl@fugro.com.hk



Environmental Complaints Log

Complaint Log No.	Date of Receipt	Received From and Received By	Nature of Complaint	Date Investigated	Outcome	Date of Reply
Nil	-	ı	-	-	ı	ı

Cumulative Statistics on Complaints

Environmental Parameters	Cumulative No. Brought Forward	No. of Complaints This Month	Cumulative Project- to-Date
Air	0	0	0
Noise	0	0	0
Water	0	0	0
Waste	0	0	0
Total	0	0	0

Cumulative Statistics on Notification of Summons and Successful Prosecutions

Environmental Parameters	Cumulative No. Brought Forward	No. of Notification of Summons and Prosecutions This Month	Cumulative Project- to-Date
Air	0	0	0
Noise	0	0	0
Water	0	0	0
Waste	0	0	0
Total	0	0	0

Room 723 & 725, 7/F, Block B,

Profit Industrial Building, Tel : (852)-24508238
1-15 Kwai Fung Crescent, Kwai Fong, Fax : (852)-24508032
Hong Kong.. Email : mcl@fugro.com.hk



Appendix M

Summary of Site Audit in the Reporting Month

Room 723 & 725, 7/F, Block B, Profit Industrial Building, 1-15 Kwai Fung Crescent, Kwai Fong, Hong Kong..

Tel : (852)-24508238 Fax : (852)-24508032 Email : mcl@fugro.com.hk



Summary of Site Audit in the Reporting Month

Parameters	te Audit in the Repo	Observations and Recommendations	Follow-up		
	1 September 2016	Open stockpile shall be covered with impermeable sheeting to prevent dust emission. (Portion Q)	The item was rectified by the Contractor and inspected on 8 September 2016.		
	14 September 2016	Open stockpile shall be covered with impermeable sheeting to prevent dust emission. (Portion I)	The item was rectified by the Contractor and inspected on 21 September 2016.		
Air Quality	21 September 2016	Open stockpile shall be covered with impermeable sheeting to prevent dust emission. (Portion F)	The item was rectified by the Contractor and inspected on 29 September 2016.		
	29 September 2016	Open stockpile shall be covered with impermeable sheeting to prevent dust emission. (Portion I and X)	The item was rectified by the Contractor and inspected on 6 October 2016.		
Noise	NA				
	8 September 2016	Muddy surface runoff shall be avoided entering the discharge channel directly. (Portion F)	The item was rectified by the Contractor and inspected on 14 September 2016.		
Water Quality	8 September 2016	More sand bags shall be provided to direct surface runoff flowing into the mud pit. (Portion F)	The item was rectified by the Contractor and inspected on 14 September 2016.		
	21 September 2016	Sediment accumulated in U- channel shall be cleaned up regularly. (Portion F)	The item was rectified by the Contractor and inspected on 29 September 2016.		
	8 September 2016	Spillage of oil was found on the ground. The spilled oil shall be removed properly. (Portion N)	The item was rectified by the Contractor and inspected on 14 September 2016.		
Chemical and Waste Management	21 September 2016	Oil container shall be stored and labeled properly. (Portion F)	The item was rectified by the Contractor and inspected on 29 September 2016.		
	29 September 2016	General refuse stored in the skip shall be collected regularly. (Portion B)	The item was rectified by the Contractor and inspected on 6 October 2016.		
Land Contamination	NA				

Room 723 & 725, 7/F, Block B, Profit Industrial Building, 1-15 Kwai Fung Crescent, Kwai Fong, Hong Kong.. : (852)-24508238 : (852)-24508032 : mcl@fugro.com.hk Tel Fax Email



Parameters	Date	Observations and Recommendations	Follow-up	
	1 September 2016	Open stockpiles shall be covered by unobtrusive sheeting to prevent dust and dirt spreading to adjacent landscape areas and vegetation, and to create a neat and tidy visual appearance. (Portion Q)	The item was rectified by the Contractor and inspected on 8 September 2016.	
Landscape and Visual	14 September 2016	Open stockpiles shall be covered by unobtrusive sheeting to prevent dust and dirt spreading to adjacent landscape areas and vegetation, and to create a neat and tidy visual appearance. (Portion I)	The item was rectified by the Contractor and inspected on 21 September 2016.	
Impact	21 September 2016	Open stockpiles shall be covered by unobtrusive sheeting to prevent dust and dirt spreading to adjacent landscape areas and vegetation, and to create a neat and tidy visual appearance. (Portion F)	The item was rectified by the Contractor and inspected on 29 September 2016.	
	29 September 2016	Open stockpiles shall be covered by unobtrusive sheeting to prevent dust and dirt spreading to adjacent landscape areas and vegetation, and to create a neat and tidy visual appearance. (Portion I and X)	The item was rectified by the Contractor and inspected on 6 October 2016.	
General Condition	NA			

Room 723 & 725, 7/F, Block B,

Profit Industrial Building, 1-15 Kwai Fung Crescent, Kwai Fong, Hong Kong.. : (852)-24508238 : (852)-24508032 Fax Email : mcl@fugro.com.hk



Appendix N

Outstanding Issues and Deficiencies

Room 723 & 725, 7/F, Block B, Profit Industrial Building, 1-15 Kwai Fung Crescent, Kwai Fong, Hong Kong.. : (852)-24508238 : (852)-24508032 : mcl@fugro.com.hk Tel Fax Email



Summary of Outstanding Issues and Deficiencies in the Reporting Month

Parameters	Outstanding Issues	Deficiencies
Air Quality	NA	
Noise	NA	
Water Quality	NA	
Chemical and Waste Management	NA	Any items of deficiencies can be referred to Appendix M .
Land Contamination	NA	
Landscape and Visual Impact	NA	
General Condition	NA	
Others	NA	